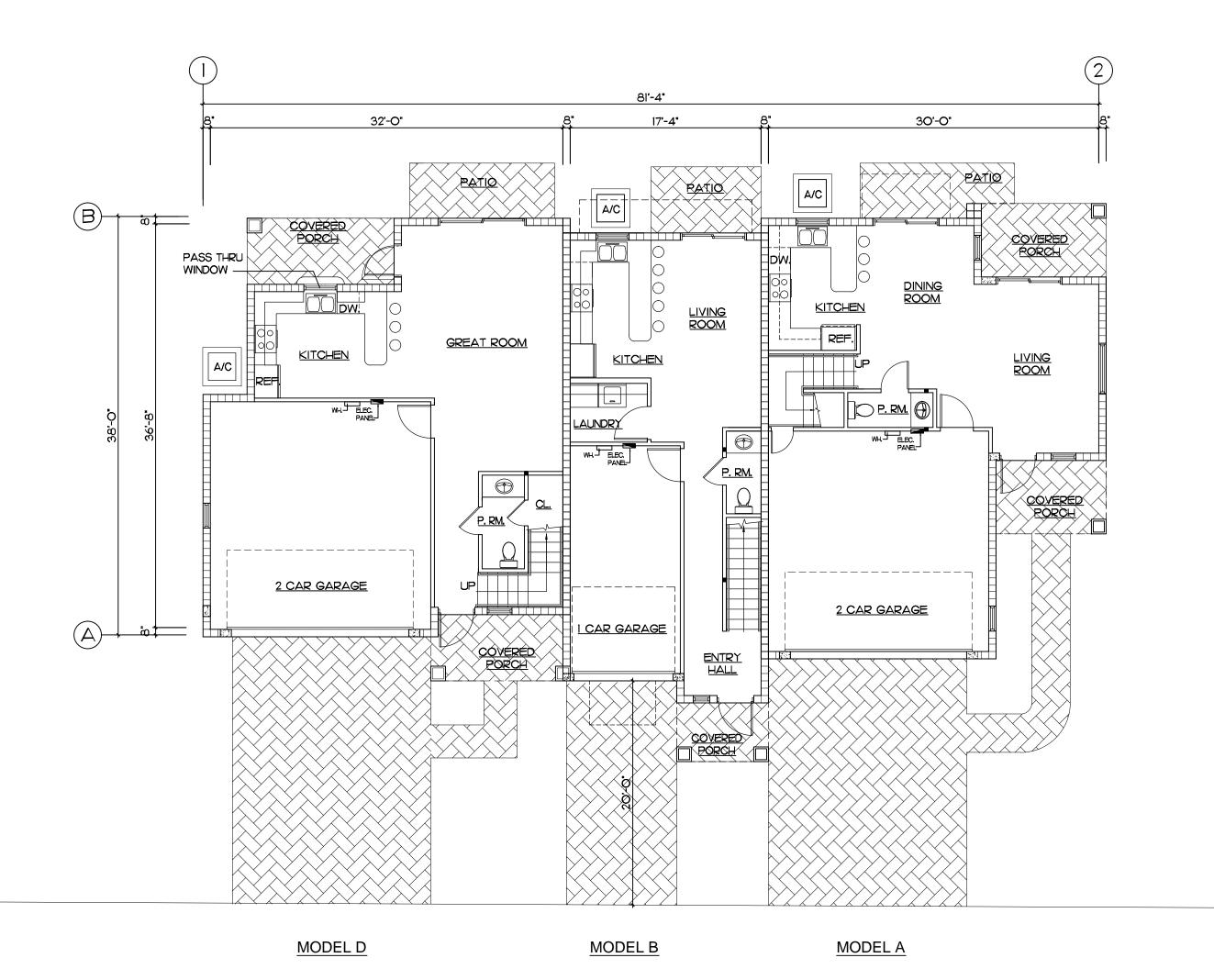


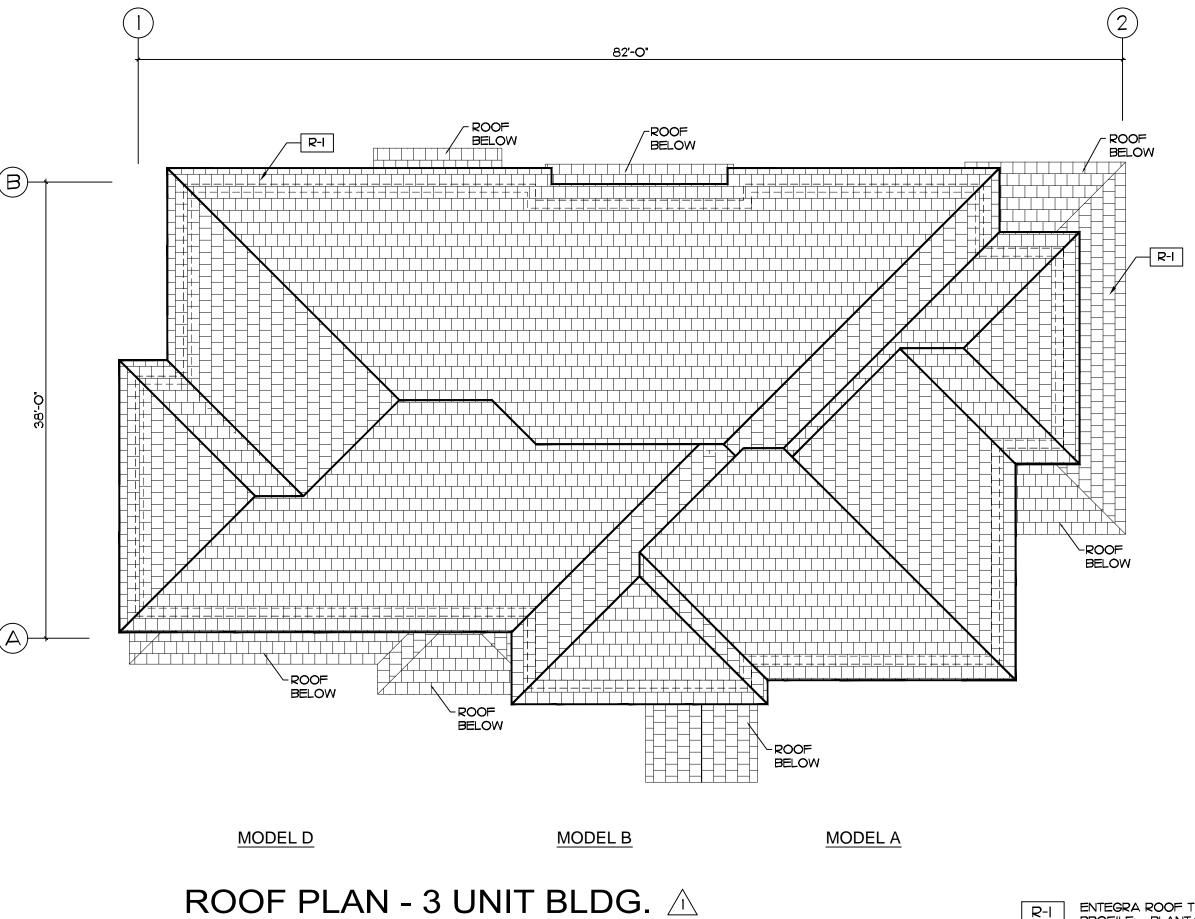
#### SECOND FLOOR - 3 UNIT BLDG.

SCALE I/8"= I'-O"



FIRST FLOOR - 3 UNIT BLDG.

SCALE I/8"= I'-O"



SCALE 1/8"= 1'-0"

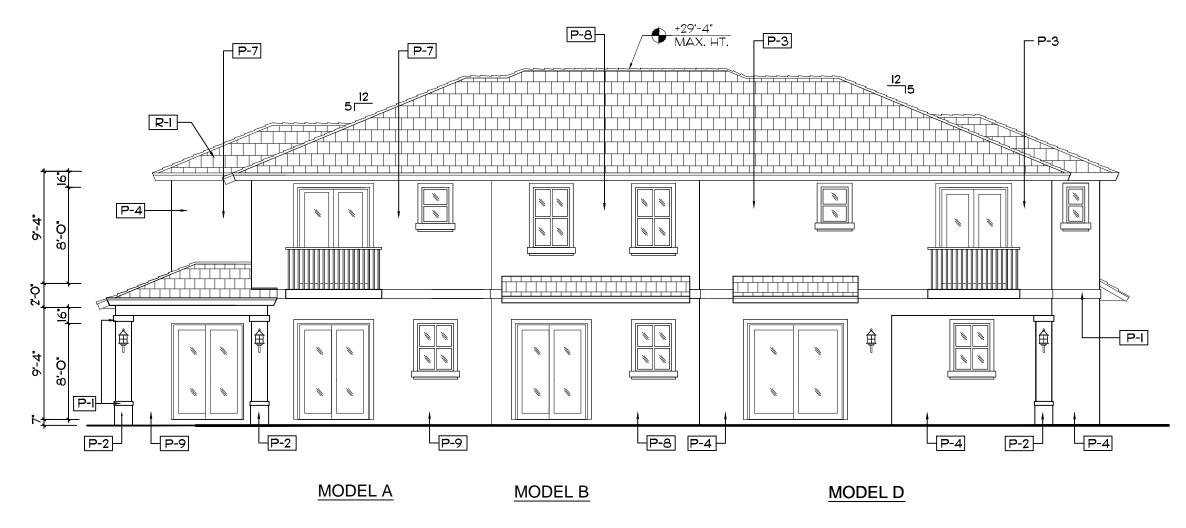
R-I ENTEGRA ROOF TILE
PROFILE: PLANTATION COLLECTION
TEXTURE: SLATE LIKE
COLOR: TAN WITH BLACK AND
BROWN ANTIQUE

KENT D. HAMILTON, A.I.A., ARCHITECT

(SEAL)

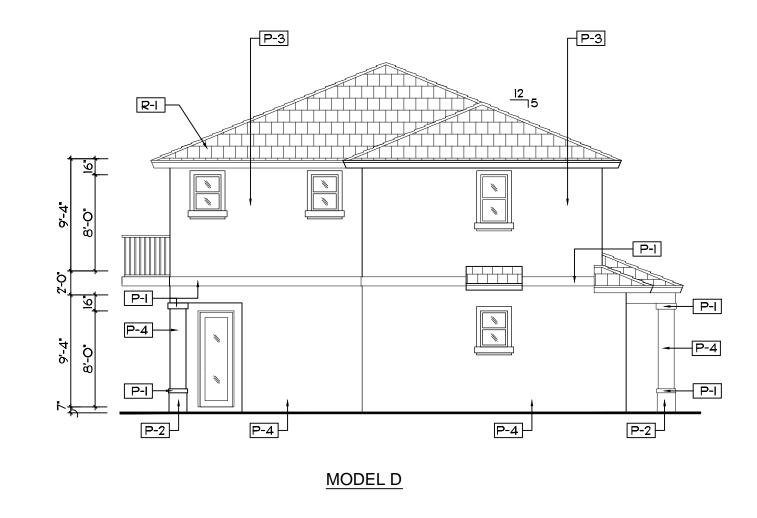
## FRONT ELEVATION - 3 UNIT BLDG.

SCALE 1/8"= 1'-0"



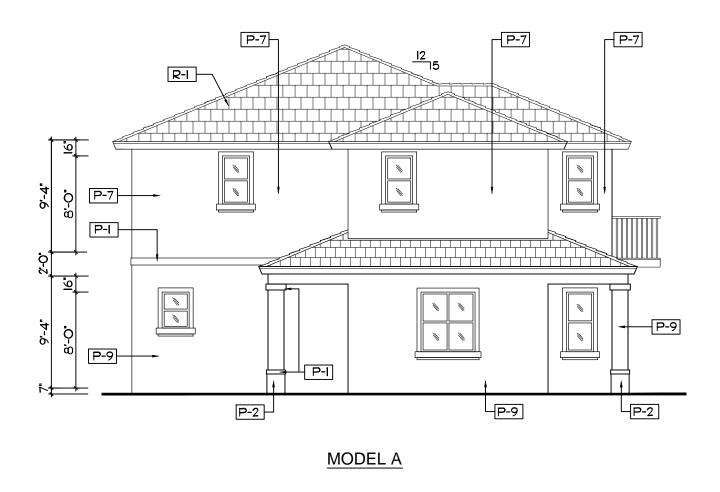
#### REAR ELEVATION - 3 UNIT BLDG.

SCALE 1/8"= 1'-0"



#### LEFT SIDE ELEVATION - 3 UNIT BLDG.

SCALE 1/8"= 1'-0"

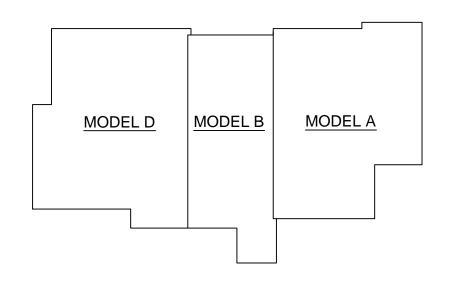


#### RIGHT SIDE ELEVATION - 3 UNIT BLDG.

SCALE 1/8"= 1'-0"

| EXTERIOR FINISH SCHEDULE                |  |  |
|---|--|--|
| MARK                                    | DESCRIPTION  |  |
| P-I                                     | LIGHT TEXTURE STUCCO PAINTED<br>OC-118 SNOWFALL WHITE  |  |
| P-2                                     | LIGHT TEXTURE STUCCO PAINTED  AF-170 FRENCH PRESS  |  |
| P-3                                     | LIGHT TEXTURE STUCCO PAINTED<br>2162-60 MYSTIC BEIGE   |  |
| P-4                                     | LIGHT TEXTURE STUCCO PAINTED<br>2162-50 ARIZONA TAN  |  |
| P-5                                     | LIGHT TEXTURE STUCCO PAINTED<br>2154-60 FILTERED SUNLIGHT  |  |
| P-6                                     | LIGHT TEXTURE STUCCO PAINTED<br>2154-50 STRAW  |  |
| P-7                                     | LIGHT TEXTURE STUCCO PAINTED<br>2153-60 RICH CREAM   |  |
| P-8                                     | LIGHT TEXTURE STUCCO PAINTED<br>2153-50 DESERT TAN   |  |
| P-9                                     | LIGHT TEXTURE STUCCO PAINTED<br>2153-40 CORK   |  |
| R-I                                     | ENTEGRA ROOF TILE PROFILE: PLANTATION COLLECTION TEXTURE: SLATE LIKE CEDAR TAN W/ BLACK AND BROWN ANTIQUE. |  |
| FRENCH DOORS<br>SL. GL DOORS<br>WINDOWS | ALUMINUM FRAME W/ IMPACT GLASS   |  |

NOTE: ALL PAINT COLORS ARE BENJAMIN MOORE. NOTE: ALL STUCCO WALLS ARE LIGHT TEXTURE.
ALL TRIM IS SMOOTH.
NOTE: ALL ALUMINUM WINDOW AND DOOR FRAMES
ARE TO BE WHITE.
NOTE: ALL WALL LIGHTS ARE TO HAVE BLACK FINISH.
NOTE: ALL BALCONY RAILINGS ARE TO BE ALUMINUM WITH WHITE FINISH.



#### KEY PLAN 3 UNIT BLDG.

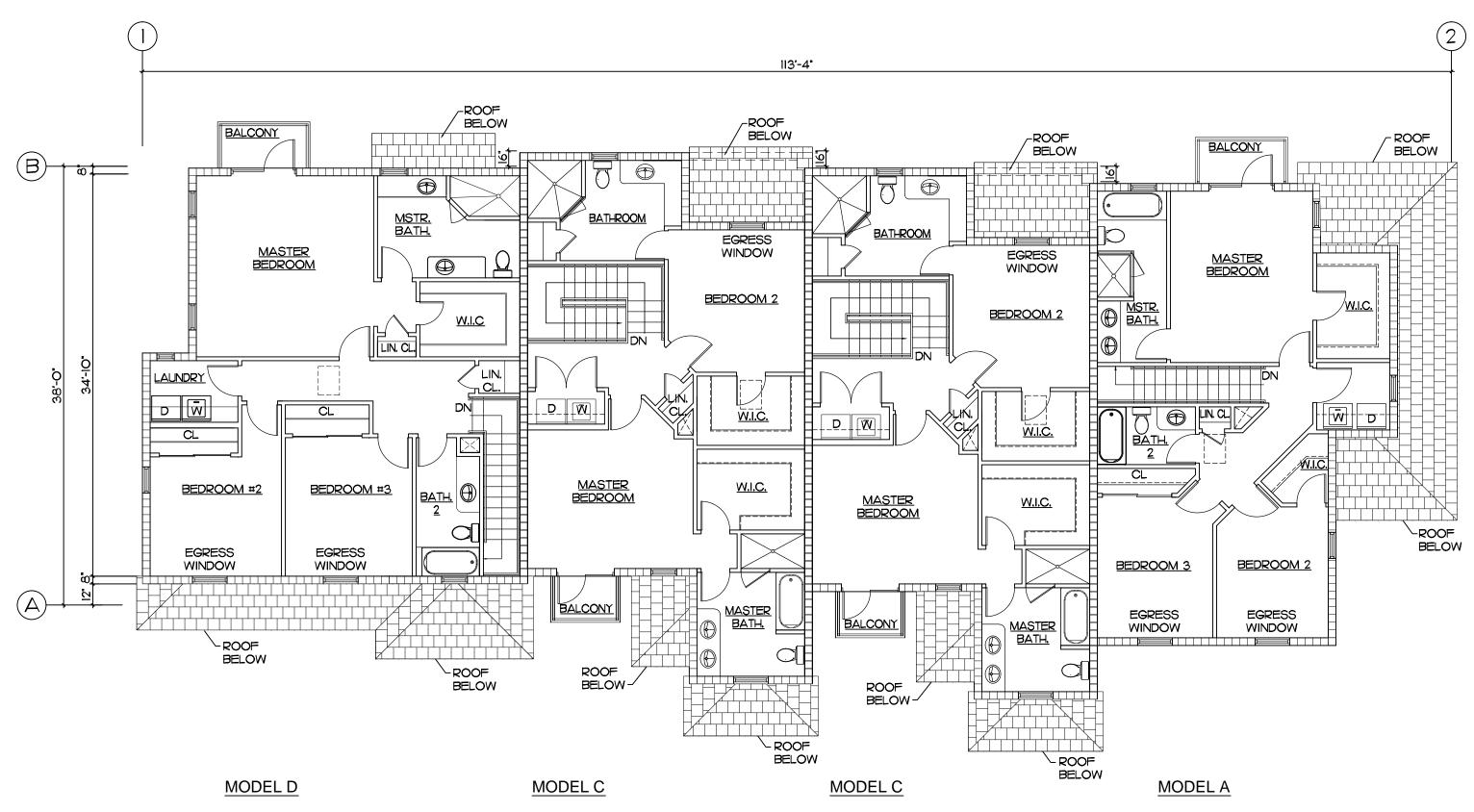
SCALE: N.T.S.

KENT D. HAMILTON

KENT

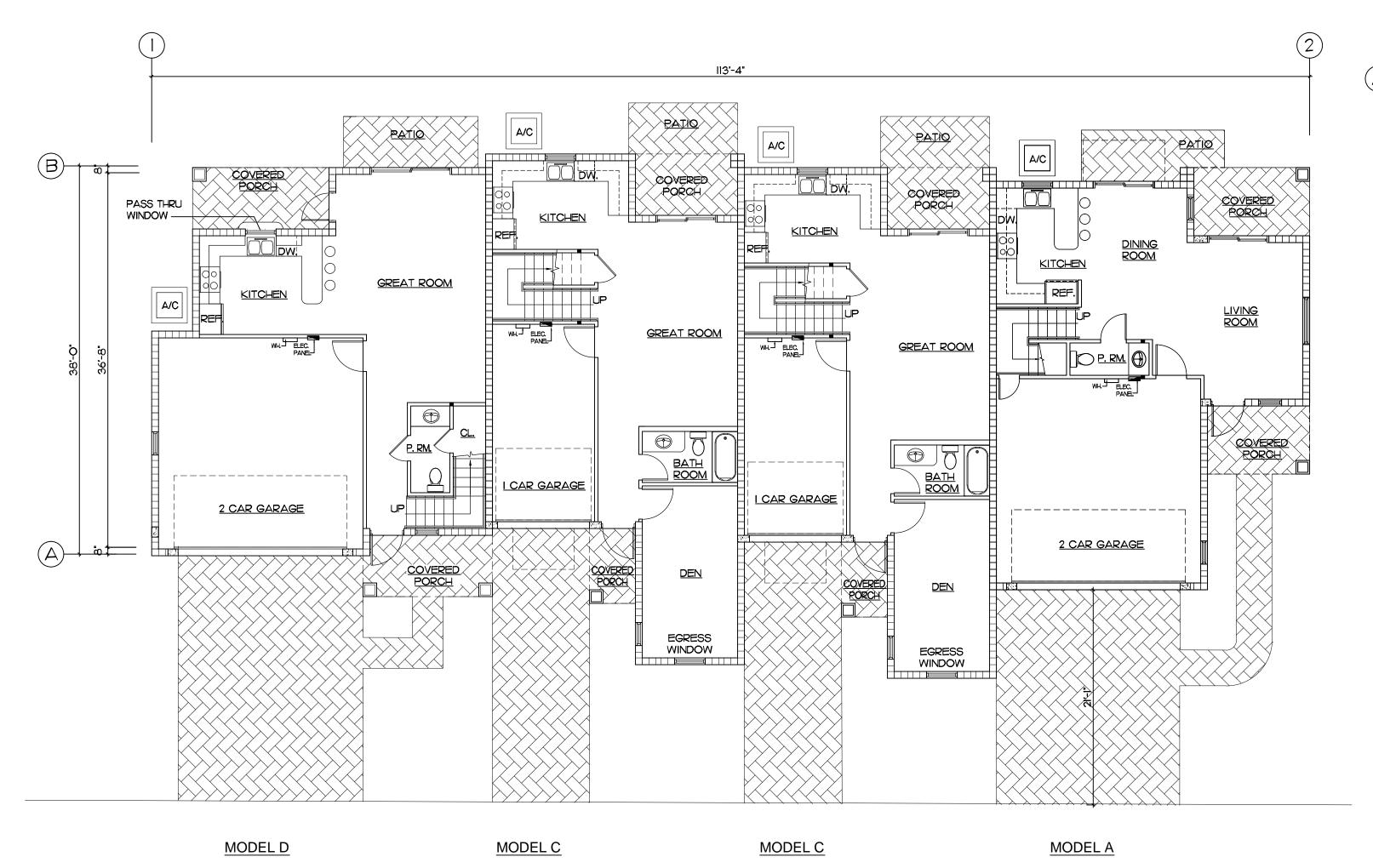
ARCHITECT

HAMILTON



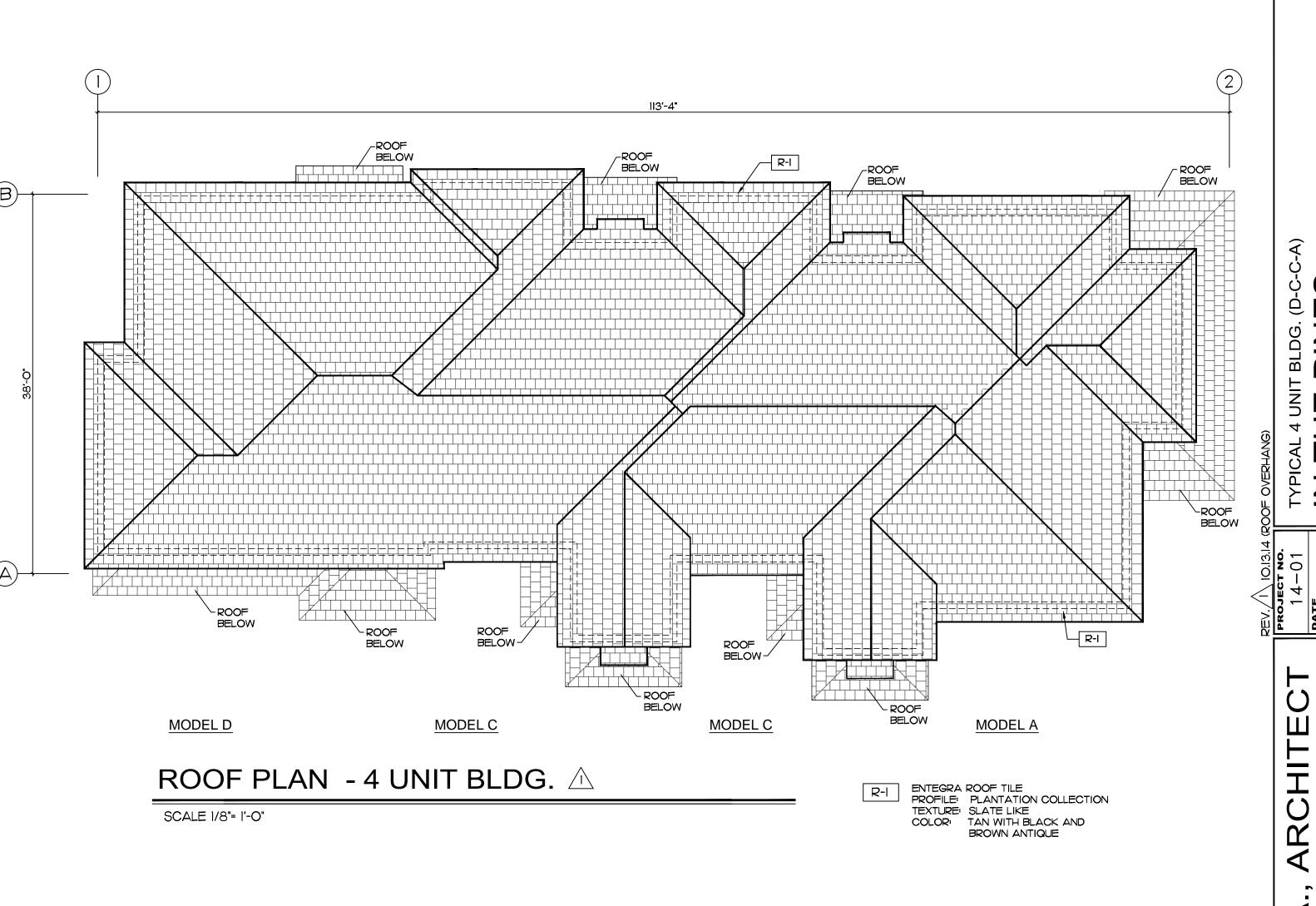
## SECOND FLOOR - 4 UNIT BLDG.

SCALE 1/8"= 1'-0"



FIRST FLOOR - 4 UNIT BLDG.

SCALE 1/8"= 1'-0"



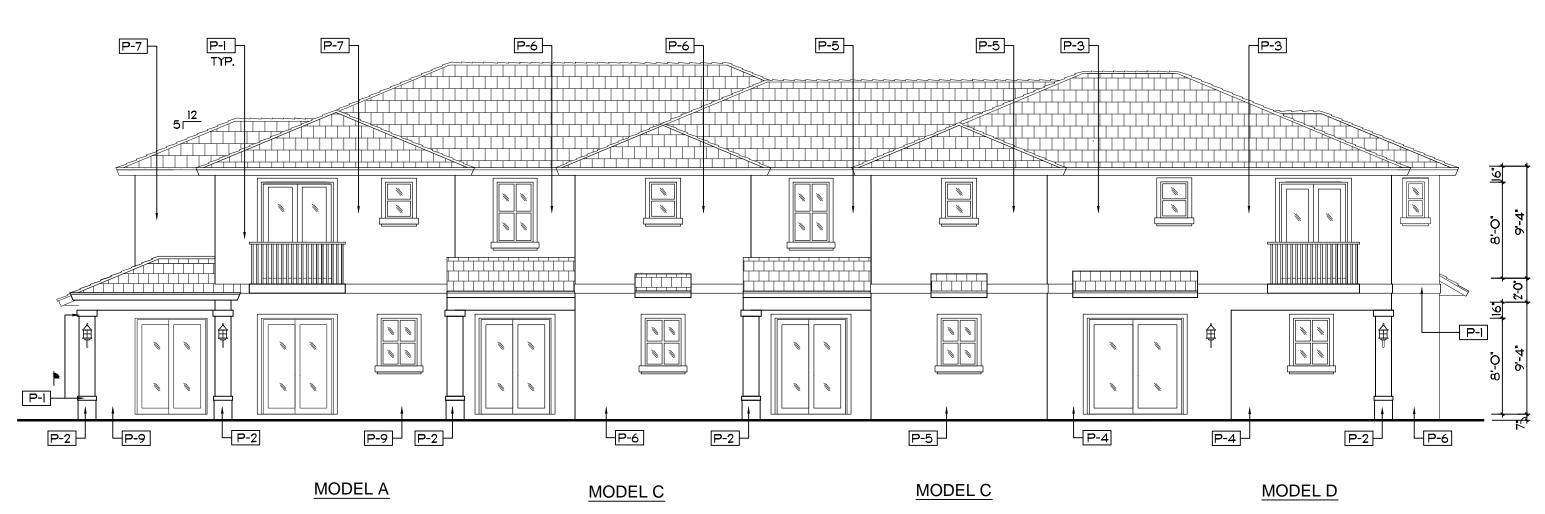
KENT

KENT D. HAMILTON

HAMILTON

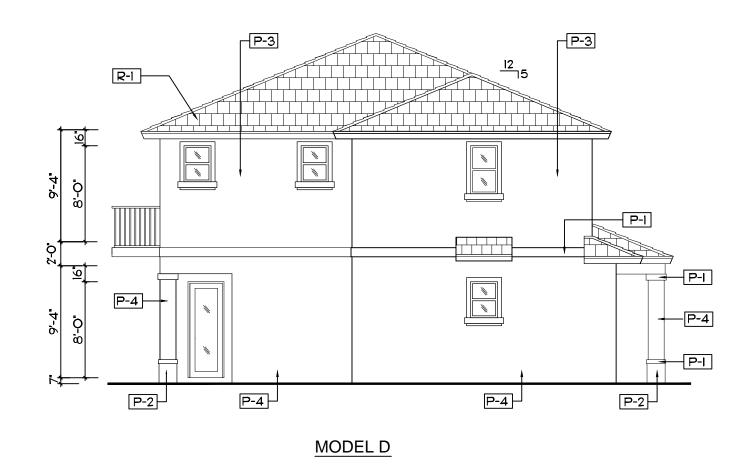
## FRONT ELEVATION - 4 UNIT BLDG.

SCALE 1/8"= 1'-0"



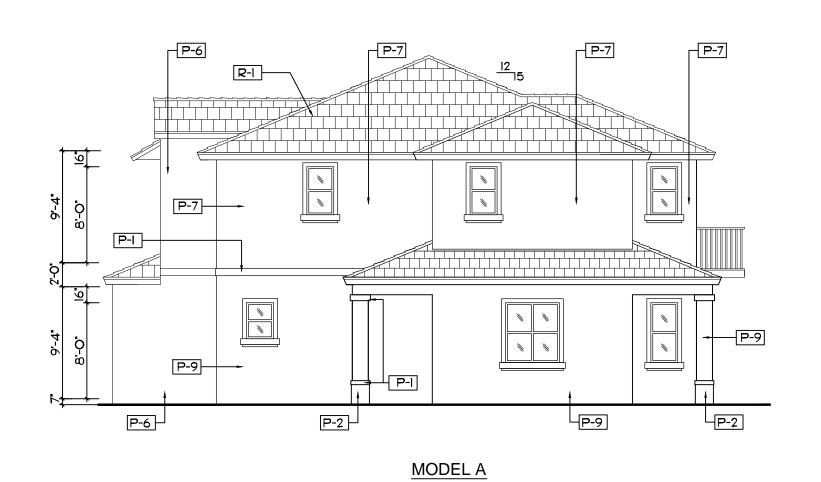
#### REAR ELEVATION - 4 UNIT BLDG.

SCALE 1/8"= 1'-0"



#### LEFT SIDE ELEVATION - 4 UNIT BLDG.

SCALE 1/8"= 1'-0"



#### RIGHT SIDE ELEV. - 4 UNIT BLDG.

SCALE 1/8"= 1'-0"

| EXTERIOR FINISH SCHEDULE                |   |  |
|---|---|--|
| MARK                                    | DESCRIPTION   |  |
| P-I                                     | LIGHT TEXTURE STUCCO PAINTED<br>OC-II8 SNOWFALL WHITE   |  |
| P-2                                     | LIGHT TEXTURE STUCCO PAINTED  AF-170 FRENCH PRESS   |  |
| P-3                                     | LIGHT TEXTURE STUCCO PAINTED<br>2162-60 MYSTIC BEIGE  |  |
| P-4                                     | LIGHT TEXTURE STUCCO PAINTED<br>2162-50 ARIZONA TAN   |  |
| P-5                                     | LIGHT TEXTURE STUCCO PAINTED<br>2154-60 FILTERED SUNLIGHT   |  |
| P-6                                     | LIGHT TEXTURE STUCCO PAINTED<br>2154-50 STRAW   |  |
| P-7                                     | LIGHT TEXTURE STUCCO PAINTED<br>2153-60 RICH CREAM  |  |
| P-8                                     | LIGHT TEXTURE STUCCO PAINTED<br>2153-50 DESERT TAN  |  |
| P-9                                     | LIGHT TEXTURE STUCCO PAINTED<br>2153-40 CORK  |  |
| R-I                                     | ENTEGRA ROOF TILE<br>PROFILE: PLANTATION COLLECTION<br>TEXTURE: SLATE LIKE<br>CEDAR TAN W/ BLACK AND BROWN ANTIQUE. |  |
| FRENCH DOORS<br>SL. GL DOORS<br>WINDOWS | ALUMINUM FRAME W/ IMPACT GLASS  |  |

NOTE: ALL PAINT COLORS ARE BENJAMIN MOORE.

NOTE: ALL STUCCO WALLS ARE LIGHT TEXTURE.

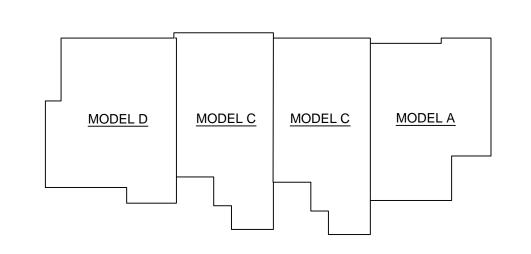
ALL TRIM IS SMOOTH.

NOTE: ALL ALUMINUM WINDOW AND DOOR FRAMES

ARE TO BE WHITE.

NOTE: ALL WALL LIGHTS ARE TO HAVE BLACK FINISH.

NOTE: ALL BALCONY RAILINGS ARE TO BE ALUMINUM WITH WHITE FINISH.



#### KEY PLAN - 4 UNIT BLDG.

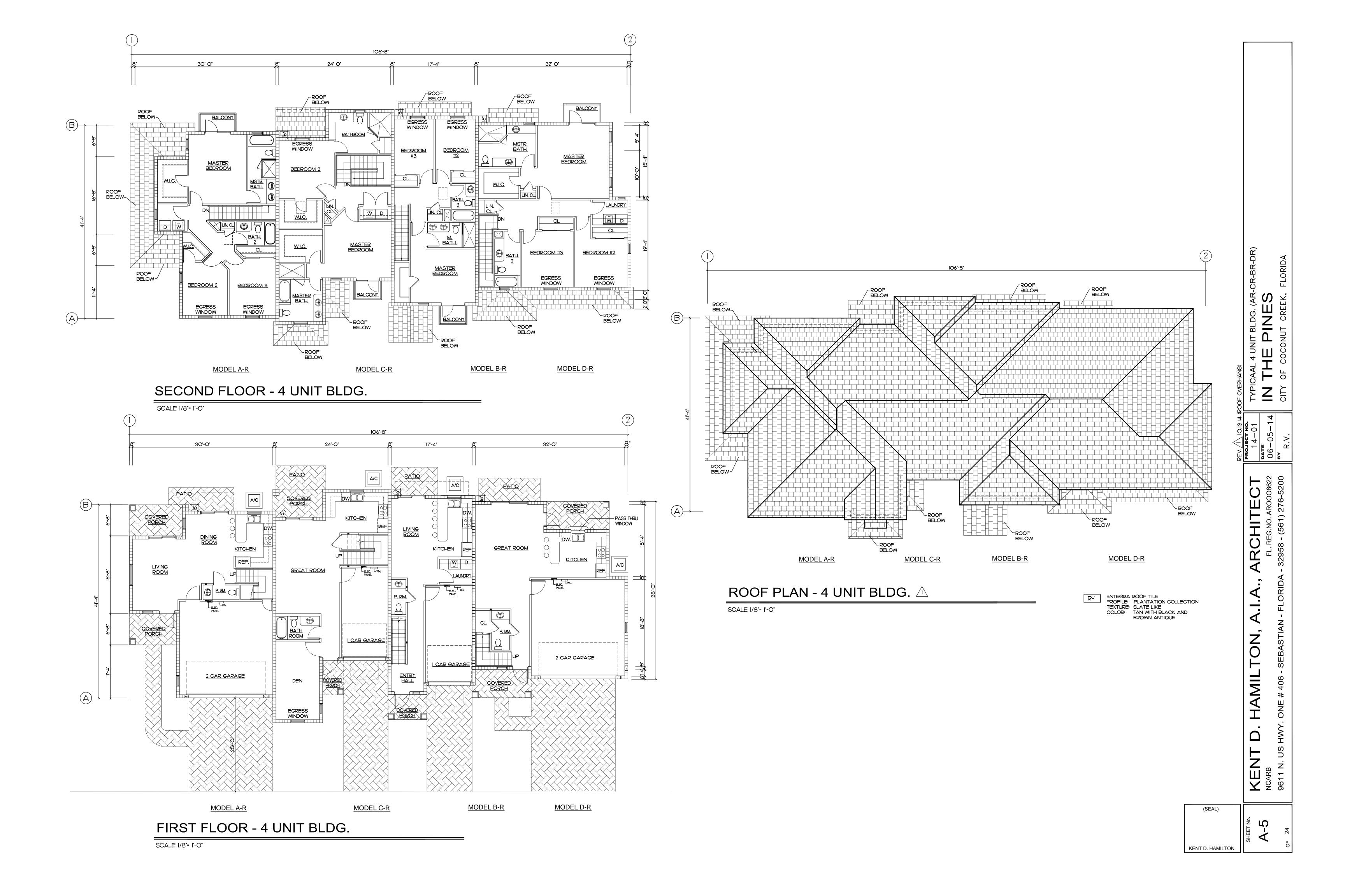
SCALE: N.T.S.

(SEAL) KENT D. HAMILTON

HAMIL. KENT

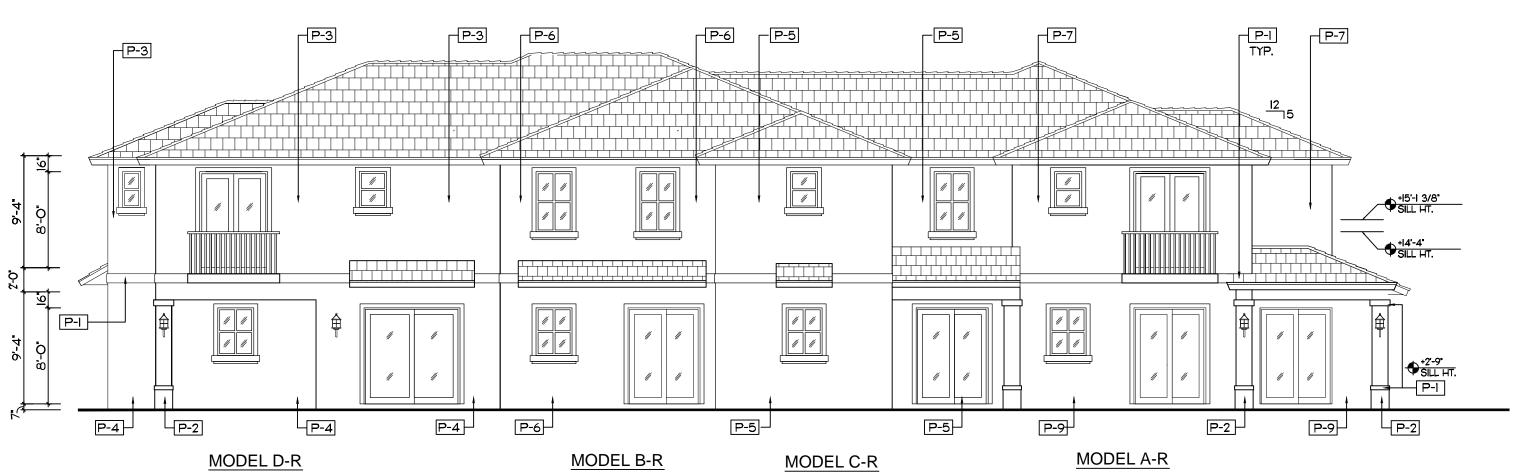
ARCHITECT

TON



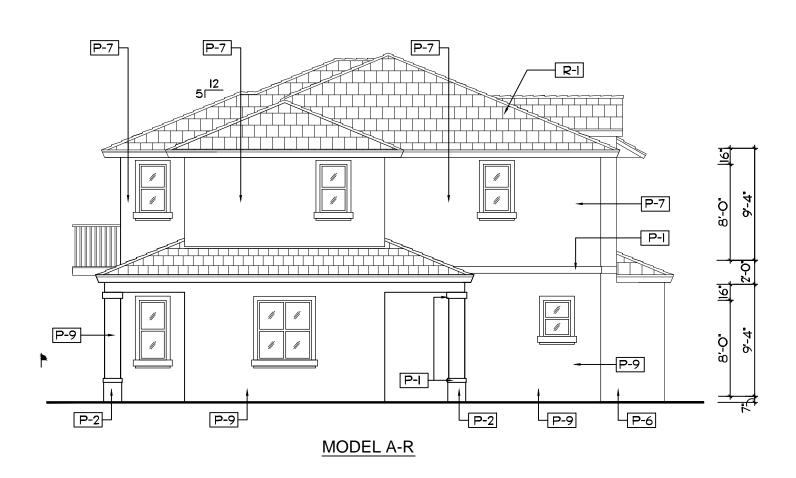
#### FRONT ELEVATION - 4 UNIT BLDG.

SCALE I/8"= I'-0"



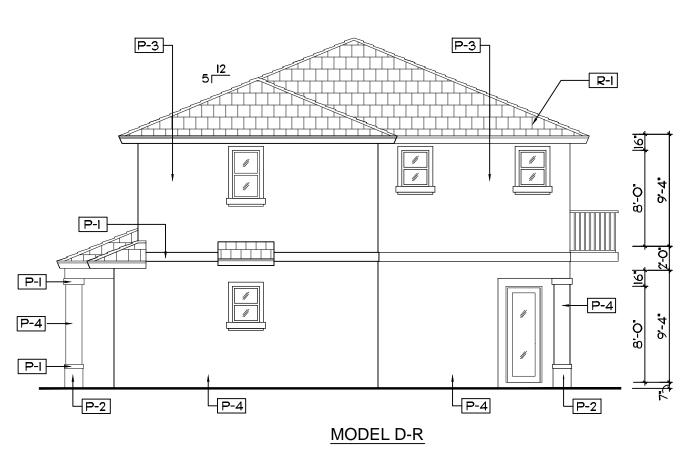
#### REAR ELEVATION - 4 UNIT BLDG.

SCALE I/8"= I'-O"



#### LEFT SIDE ELEVATION - 4 UNIT BLDG.

SCALE 1/8"= 1'-0"



#### RIGHT SIDE ELEVATION - 4 UNIT BLDG.

SCALE 1/8"= 1'-0"

| EXTERIO                                 | EXTERIOR FINISH SCHEDULE   |  |
|---|--|--|
| MARK                                    | DESCRIPTION  |  |
| P-I                                     | LIGHT TEXTURE STUCCO PAINTED<br>OC-II8 SNOWFALL WHITE  |  |
| P-2                                     | LIGHT TEXTURE STUCCO PAINTED  AF-170 FRENCH PRESS  |  |
| P-3                                     | LIGHT TEXTURE STUCCO PAINTED<br>2162-60 MYSTIC BEIGE   |  |
| P-4                                     | LIGHT TEXTURE STUCCO PAINTED<br>2162-50 ARIZONA TAN  |  |
| P-5                                     | LIGHT TEXTURE STUCCO PAINTED<br>2154-60 FILTERED SUNLIGHT  |  |
| P-6                                     | LIGHT TEXTURE STUCCO PAINTED<br>2154-50 STRAW  |  |
| P-7                                     | LIGHT TEXTURE STUCCO PAINTED<br>2153-60 RICH CREAM   |  |
| P-8                                     | LIGHT TEXTURE STUCCO PAINTED<br>2153-50 DESERT TAN   |  |
| P-9                                     | LIGHT TEXTURE STUCCO PAINTED<br>2153-40 CORK   |  |
| R-I                                     | ENTEGRA ROOF TILE PROFILE: PLANTATION COLLECTION TEXTURE: SLATE LIKE CEDAR TAN W/ BLACK AND BROWN ANTIQUE. |  |
| FRENCH DOORS<br>SL. GL DOORS<br>WINDOWS | ALUMINUM FRAME W/ IMPACT GLASS   |  |

NOTE: ALL PAINT COLORS ARE BENJAMIN MOORE.

NOTE: ALL STUCCO WALLS ARE LIGHT TEXTURE.

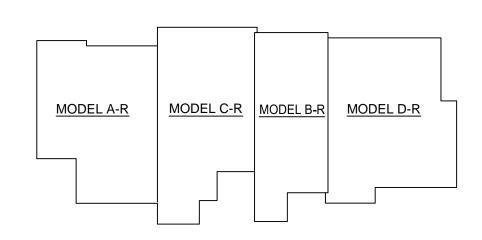
ALL TRIM IS SMOOTH.

NOTE: ALL ALUMINUM WINDOW AND DOOR FRAMES

ARE TO BE WHITE.

NOTE: ALL WALL LIGHTS ARE TO HAVE BLACK FINISH.

NOTE: ALL BALCONY RAILINGS ARE TO BE ALUMINUM WITH WHITE FINISH.



## KEY PLAN - 4 UNIT BLDG.

SCALE: N.T.S.

A-6

KENT D. HAMILTON

A-6

NCARB

OG 11 N 11S HWY ONE # 406 SEBAST

CAL 4 UNIT BLDG. (AR-CR-BR-DR)

THE PINES

ARCHITECT

A.I.A

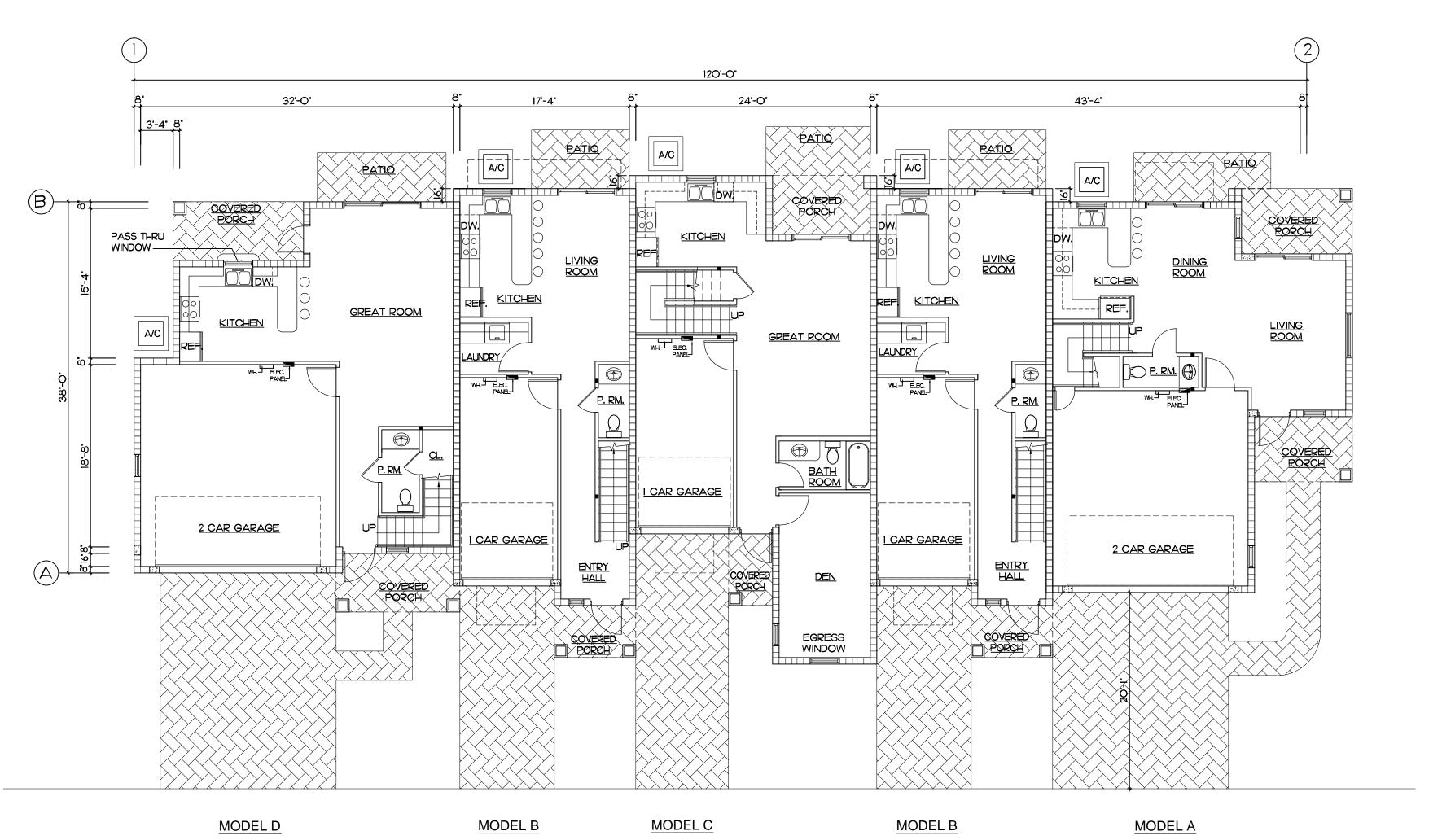
(SEAL)

ON LAMILTON

KENT D. HAMILTON

#### SECOND FLOOR - 5 UNIT BLDG.

SCALE I/8"= I'-O"



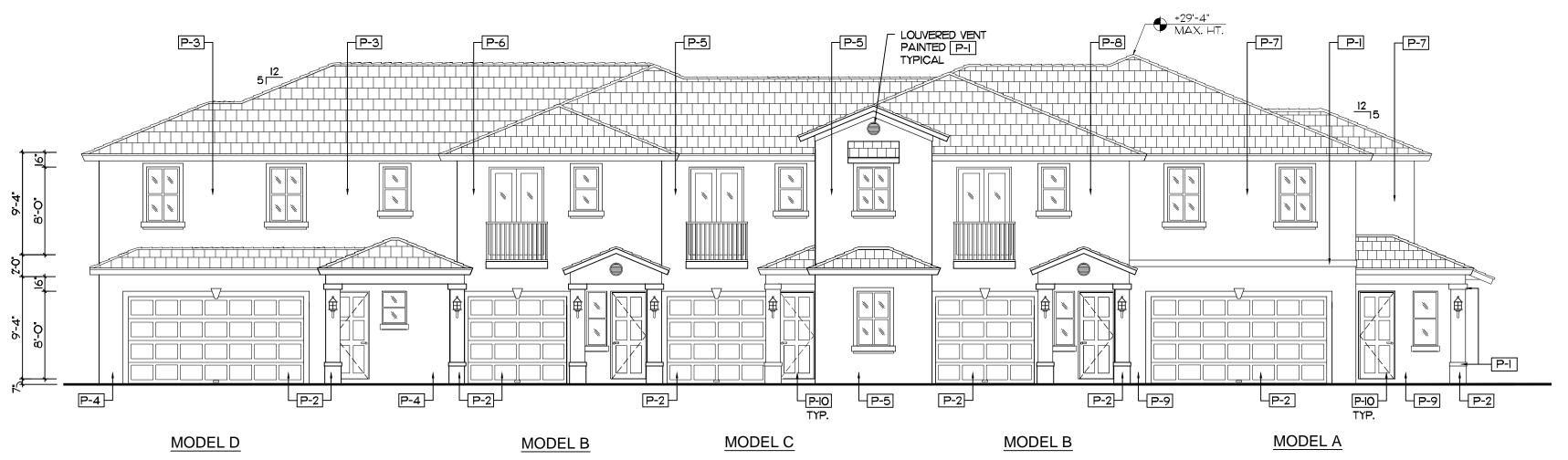
## FIRST FLOOR - 5 UNIT BLDG.

HAMILTON

ROOF PLAN - 5 UNIT BLDG. 🛆

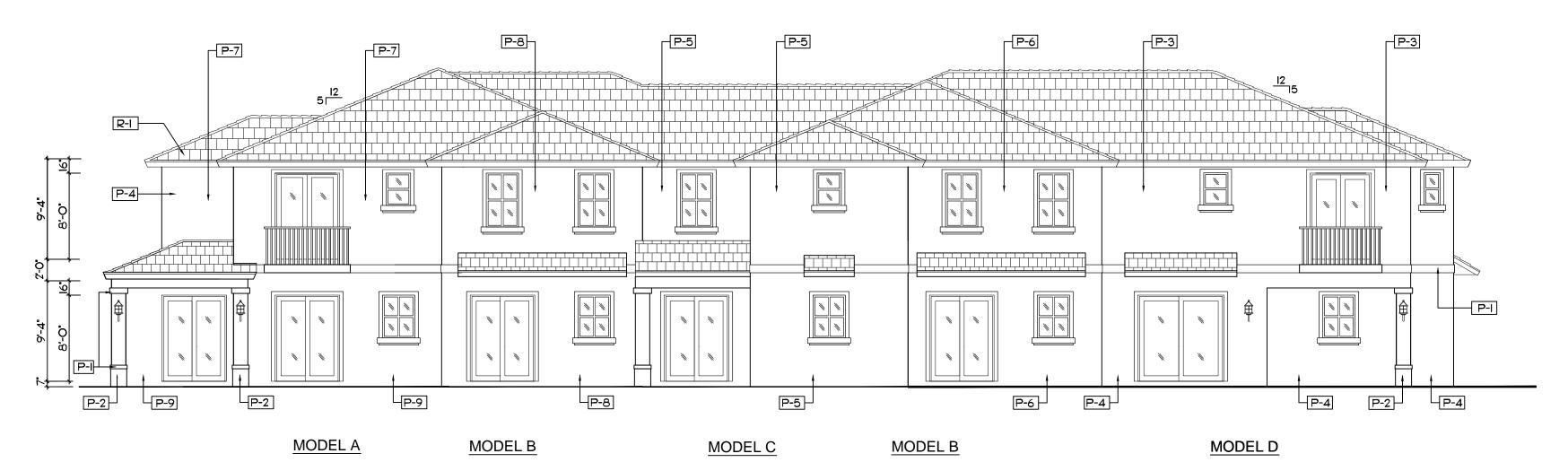
SCALE 1/8"= 1'-0"

ENTEGRA ROOF TILE
PROFILE: PLANTATION COLLECTION
TEXTURE: SLATE LIKE
COLOR: TAN WITH BLACK AND
BROWN ANTIQUE



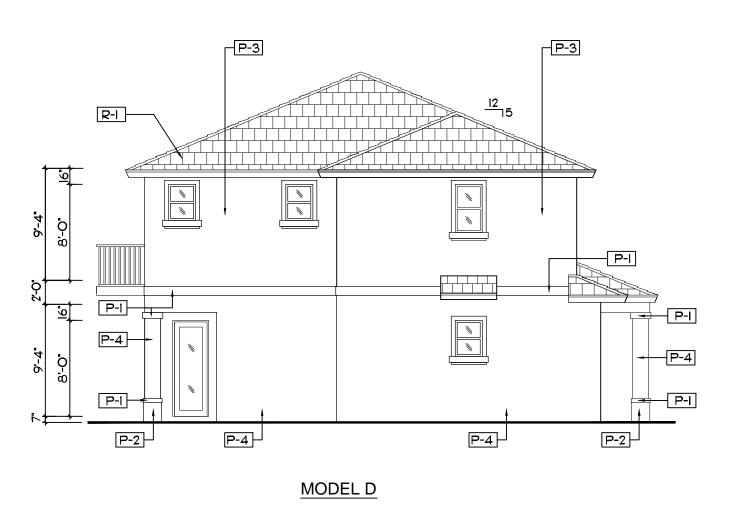
#### FRONT ELEVATION - 5 UNIT BLDG.

SCALE 1/8"= 1'-0"



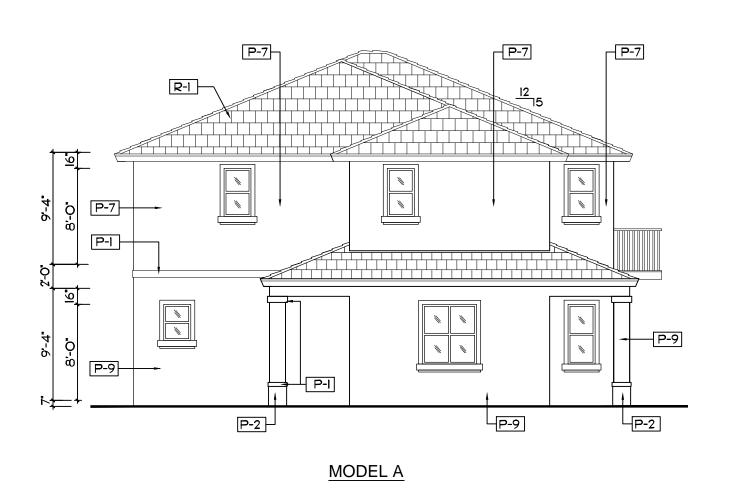
#### REAR ELEVATION 5 UNIT BLDG.

SCALE 1/8"= 1'-0"



#### LEFT SIDE ELEVATION - 5 UNIT BLDG.

SCALE 1/8"= 1'-0"



#### RIGHT SIDE ELEVATION - 5 UNIT BLDG.

SCALE 1/8"= 1'-0"

| EXTERI                                  | OR FINISH SCHEDULE   |
|---|--|
| MARK                                    | DESCRIPTION  |
| P-I                                     | LIGHT TEXTURE STUCCO PAINTED<br>OC-118 SNOWFALL WHITE  |
| P-2                                     | LIGHT TEXTURE STUCCO PAINTED  AF-170 FRENCH PRESS  |
| P-3                                     | LIGHT TEXTURE STUCCO PAINTED<br>2162-60 MYSTIC BEIGE   |
| P-4                                     | LIGHT TEXTURE STUCCO PAINTED<br>2162-50 ARIZONA TAN  |
| P-5                                     | LIGHT TEXTURE STUCCO PAINTED<br>2154-60 FILTERED SUNLIGHT  |
| P-6                                     | LIGHT TEXTURE STUCCO PAINTED<br>2154-50 STRAW  |
| P-7                                     | LIGHT TEXTURE STUCCO PAINTED<br>2153-60 RICH CREAM   |
| P-8                                     | LIGHT TEXTURE STUCCO PAINTED<br>2153-50 DESERT TAN   |
| P-9                                     | LIGHT TEXTURE STUCCO PAINTED<br>2153-40 CORK   |
| R-I                                     | ENTEGRA ROOF TILE PROFILE: PLANTATION COLLECTION TEXTURE: SLATE LIKE CEDAR TAN W/ BLACK AND BROWN ANTIQUE. |
| FRENCH DOORS<br>SL. GL DOORS<br>WINDOWS | ALUMINUM FRAME W/ IMPACT GLASS   |

NOTE: ALL PAINT COLORS ARE BENJAMIN MOORE. NOTE: ALL STUCCO WALLS ARE LIGHT TEXTURE.

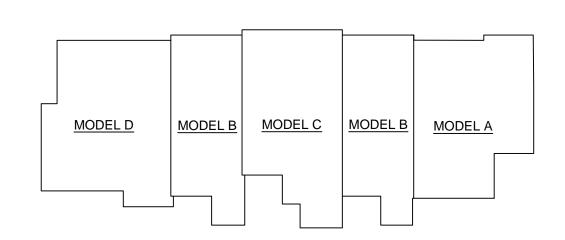
ALL TRIM IS SMOOTH.

NOTE: ALL ALUMINUM WINDOW AND DOOR FRAMES

ARE TO BE WHITE.

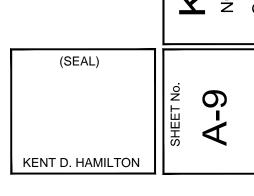
NOTE: ALL WALL LIGHTS ARE TO HAVE BLACK FINISH.

NOTE: ALL BALCONY RAILINGS ARE TO BE ALUMINUM WITH WHITE FINISH.

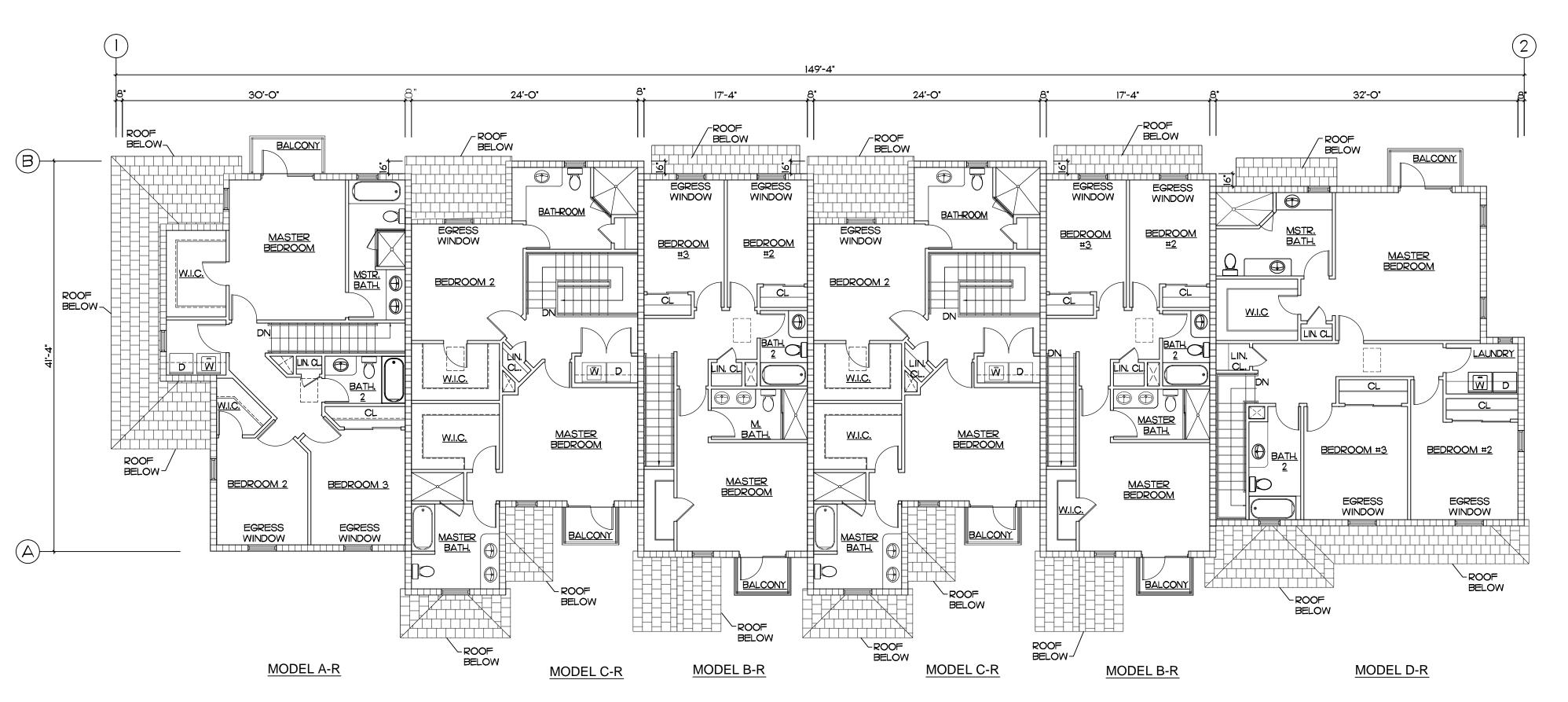


#### KEY PLAN - 5 UNIT BLDG.

SCALE: N.T.S.

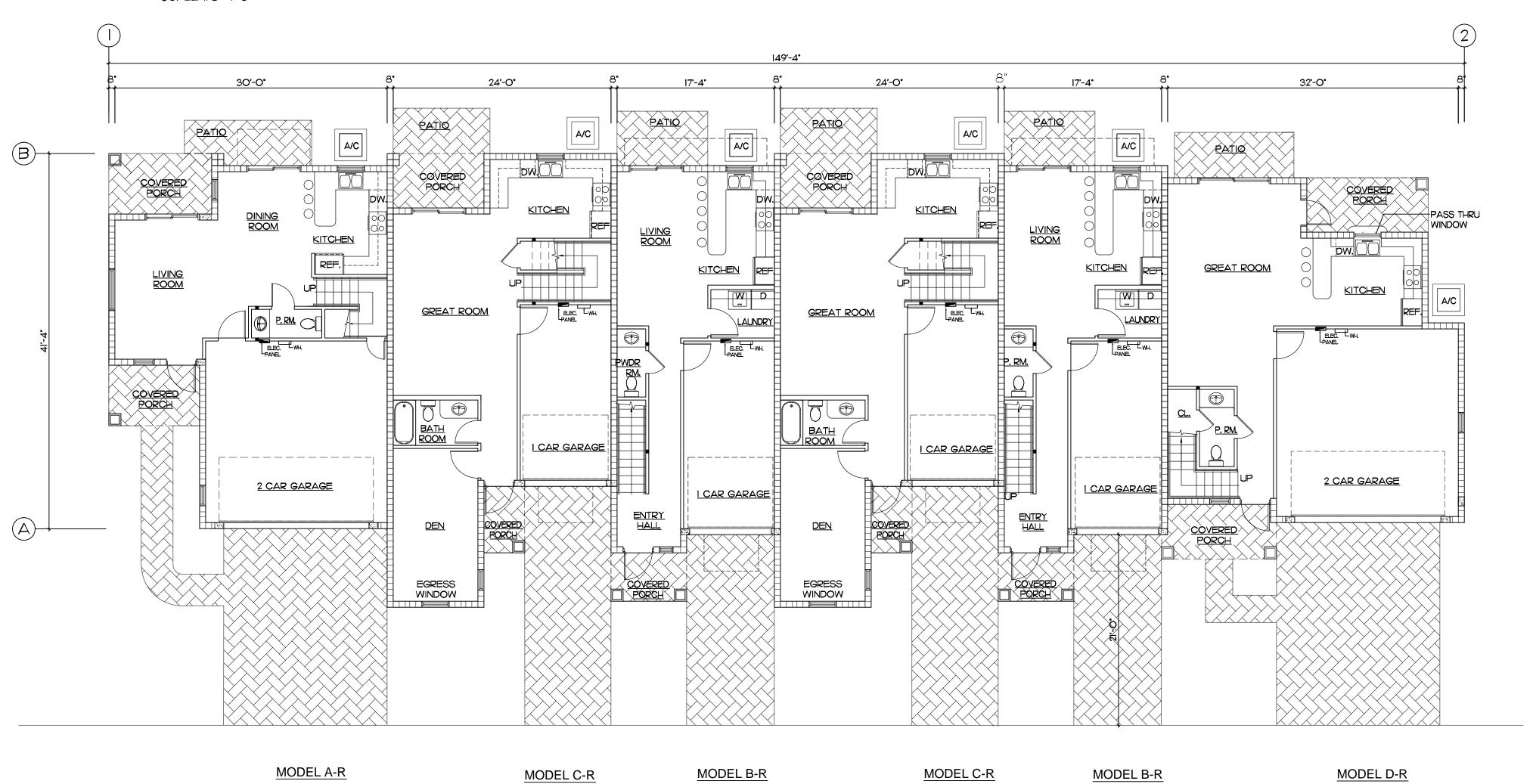


ARCHITECT TON HAMIL. KENT



#### SECOND FLOOR - 6 UNIT BLDG.

SCALE 1/8"= 1'-0"



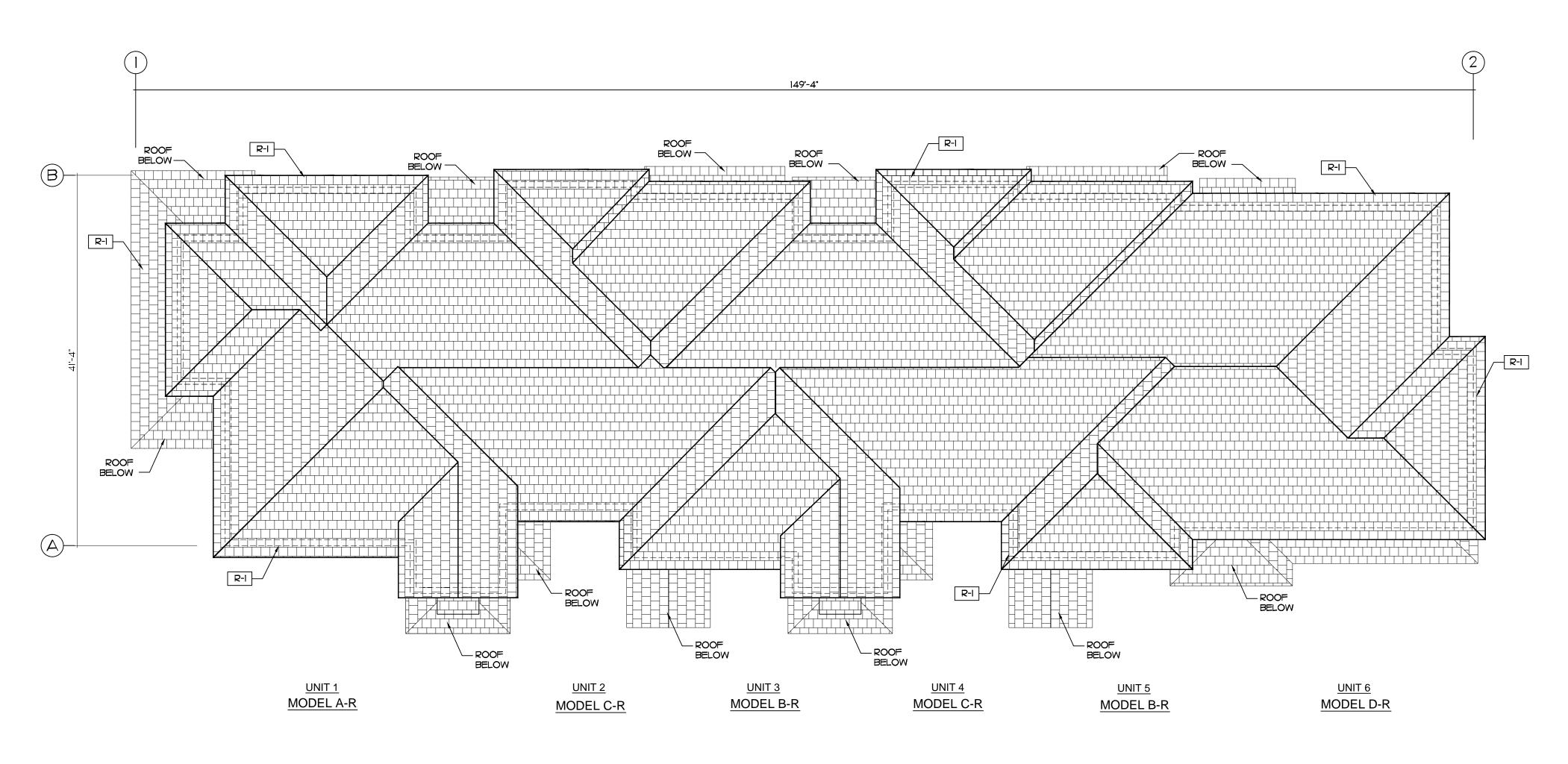
FIRST FLOOR - 6 UNIT BLDG.

SCALE 1/8"= 1'-0"

KENT D. HAMILTON

9

HAMILTON

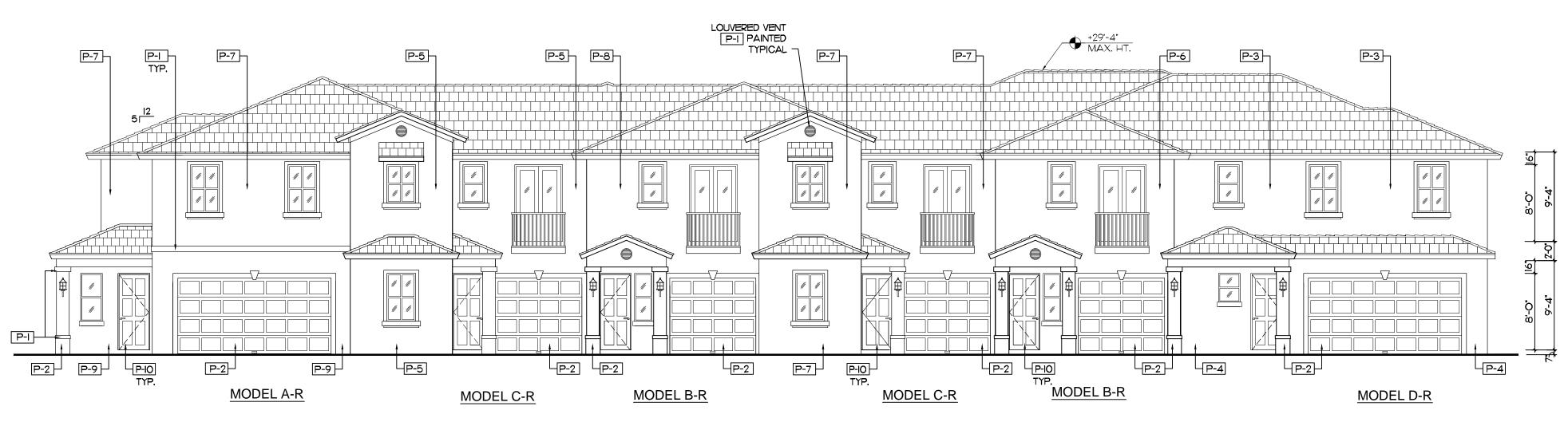


ROOF PLAN - 6 UNIT BLDG 🛆 SCALE I/8"= I'-O"

R-I ENTEGRA ROOF TILE
PROFILE: PLANTATION COLLECTION
TEXTURE: SLATE LIKE
COLOR: TAN WITH BLACK AND
BROWN ANTIQUE

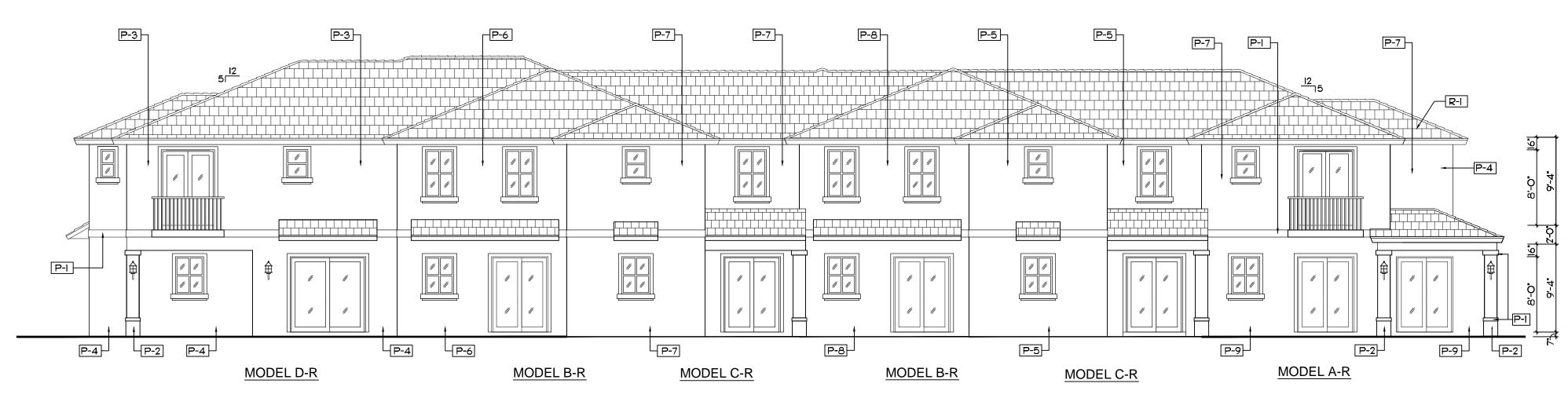
HAMILTON KENT

(SEAL)



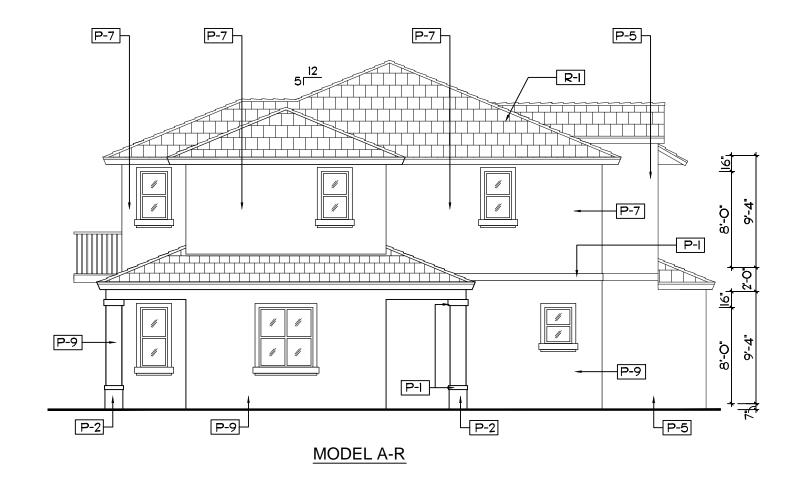
#### FRONT ELEVATION - 6 UNIT BLDG.

SCALE 1/8"= 1'-0"



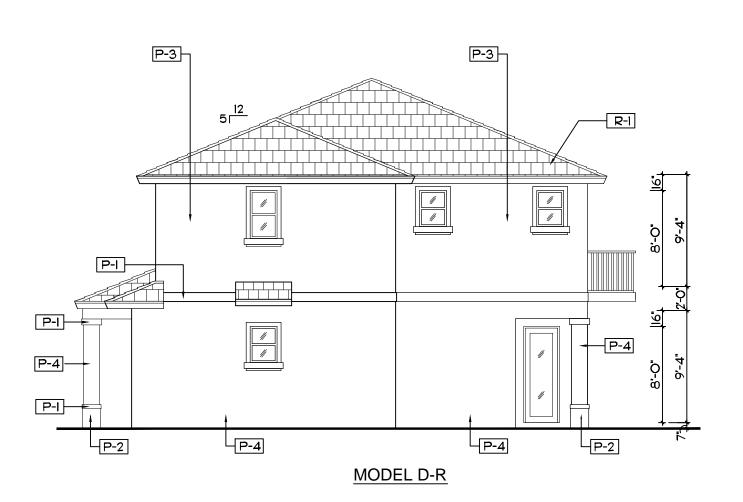
#### REAR ELEVATION - 6 UNIT BLDG.

SCALE 1/8"= 1'-0"



#### LEFT SIDE ELEVATION - 6 UNIT BLDG.

SCALE 1/8"= 1'-0"

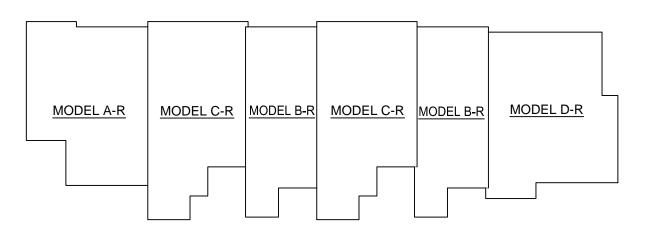


#### RIGHT SIDE ELEVATION - 6 UNIT BLDG.

SCALE 1/8"= 1'-0"

| EXTERIOR FINISH SCHEDULE                |  |
|---|--|
| MARK                                    | DESCRIPTION  |
| P-I                                     | LIGHT TEXTURE STUCCO PAINTED<br>OC-II8 SNOWFALL WHITE  |
| P-2                                     | LIGHT TEXTURE STUCCO PAINTED  AF-170 FRENCH PRESS  |
| P-3                                     | LIGHT TEXTURE STUCCO PAINTED<br>2162-60 MYSTIC BEIGE   |
| P-4                                     | LIGHT TEXTURE STUCCO PAINTED<br>2162-50 ARIZONA TAN  |
| P-5                                     | LIGHT TEXTURE STUCCO PAINTED<br>2154-60 FILTERED SUNLIGHT  |
| P-6                                     | LIGHT TEXTURE STUCCO PAINTED<br>2154-50 STRAW  |
| P-7                                     | LIGHT TEXTURE STUCCO PAINTED<br>2153-60 RICH CREAM   |
| P-8                                     | LIGHT TEXTURE STUCCO PAINTED<br>2153-50 DESERT TAN   |
| P-9                                     | LIGHT TEXTURE STUCCO PAINTED<br>2153-40 CORK   |
| R-I                                     | ENTEGRA ROOF TILE PROFILE: PLANTATION COLLECTION TEXTURE: SLATE LIKE CEDAR TAN W/ BLACK AND BROWN ANTIQUE. |
| FRENCH DOORS<br>SL. GL DOORS<br>WINDOWS | ALUMINUM FRAME W/ IMPACT GLASS   |

NOTE: ALL PAINT COLORS ARE BENJAMIN MOORE.
NOTE: ALL STUCCO WALLS ARE LIGHT TEXTURE.
ALL TRIM IS SMOOTH.
NOTE: ALL ALUMINUM WINDOW AND DOOR FRAMES
ARE TO BE WHITE.
NOTE: ALL WALL LIGHTS ARE TO HAVE BLACK FINISH.
NOTE: ALL BALCONY RAILINGS ARE TO BE ALUMINUM WITH WHITE FINISH.



#### KEY PLAN - 6 UNIT BLDG.

SCALE: N.T.S.

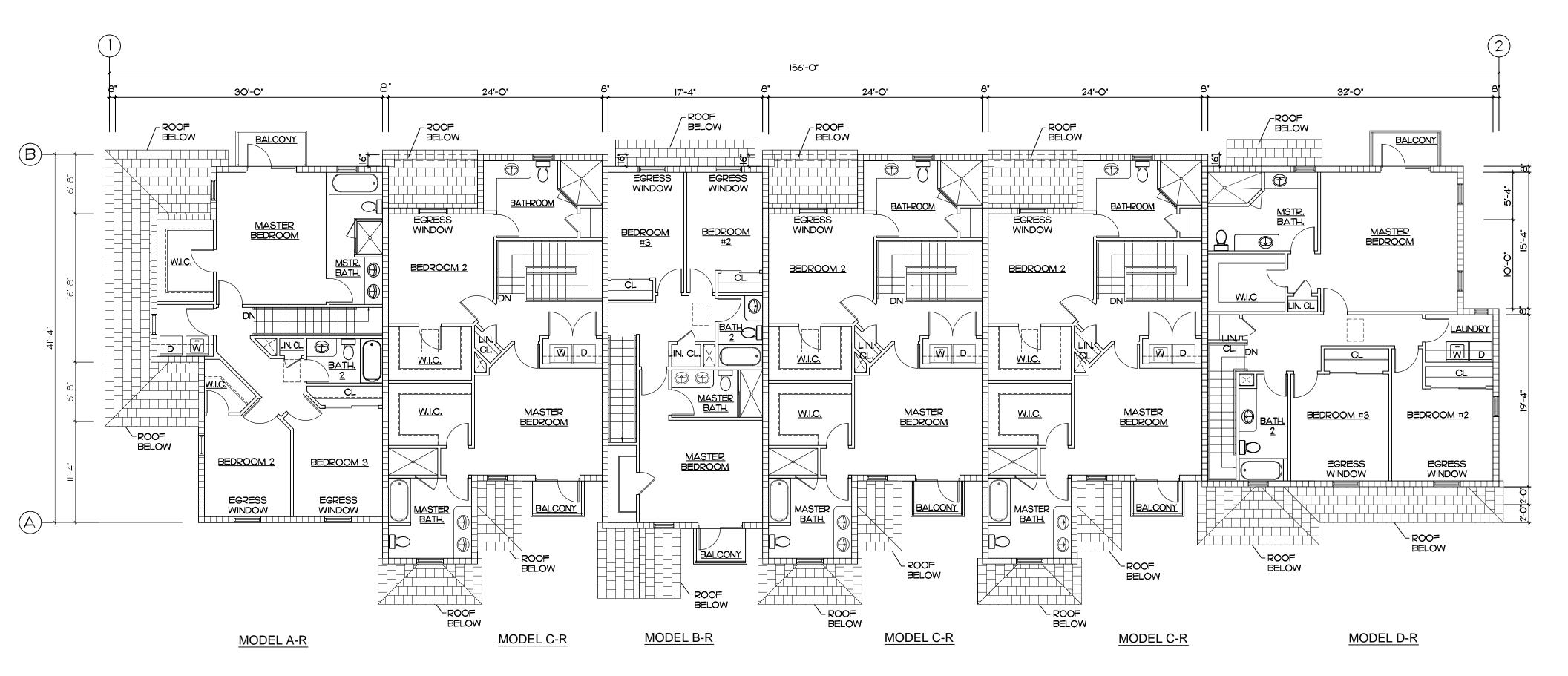
KENT D. HAMILTON

KENT

6 UNIT BLDG. (AR-CR-BR-CR-BR-DR)

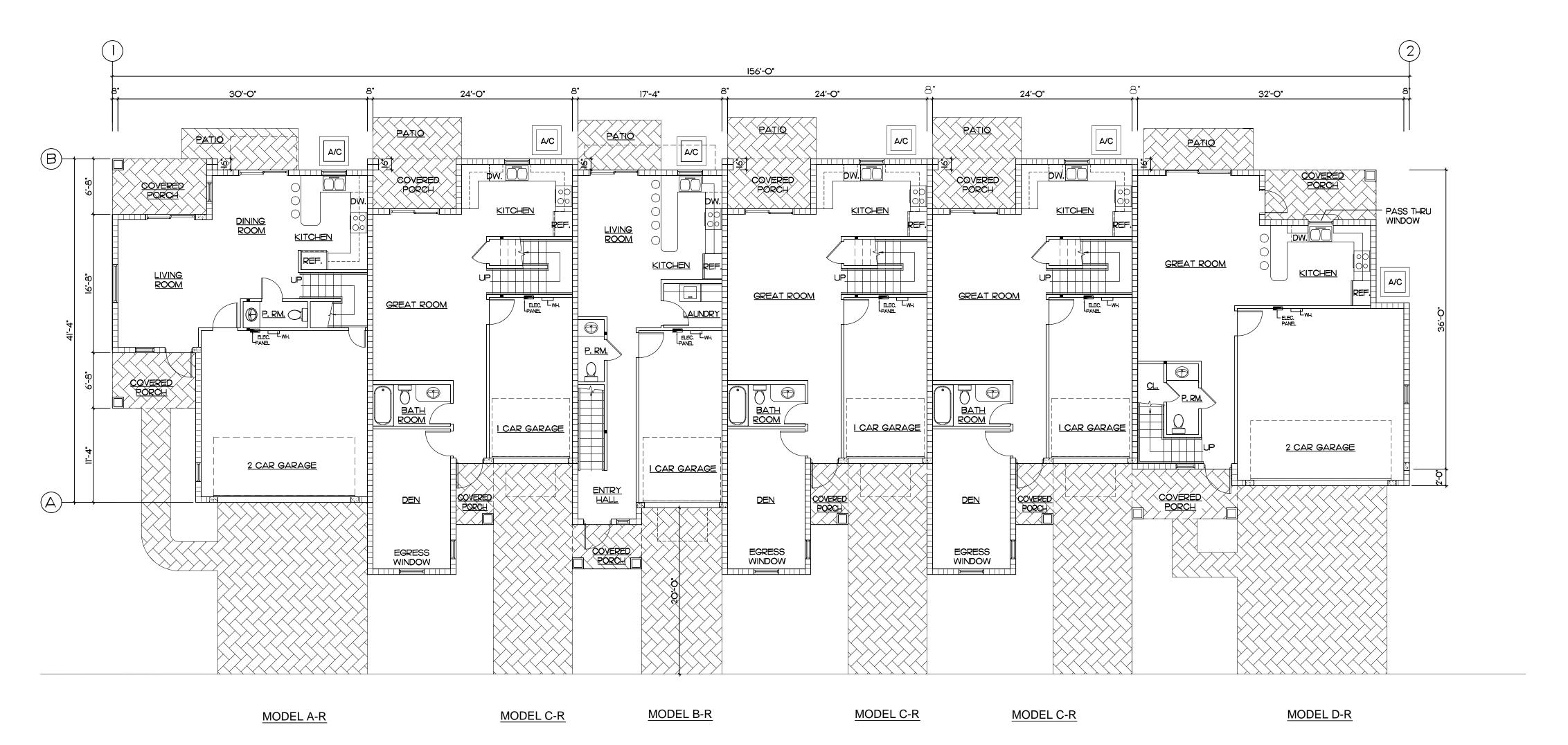
ARCHITECT

HAMIL



#### SECOND FLOOR - 6 UNIT BLDG.

SCALE I/8"= I'-0"



FIRST FLOOR - 6 UNIT BLDG.

SCALE I/8"= I'-0"

KENT D. HAMILTON, A.I.A

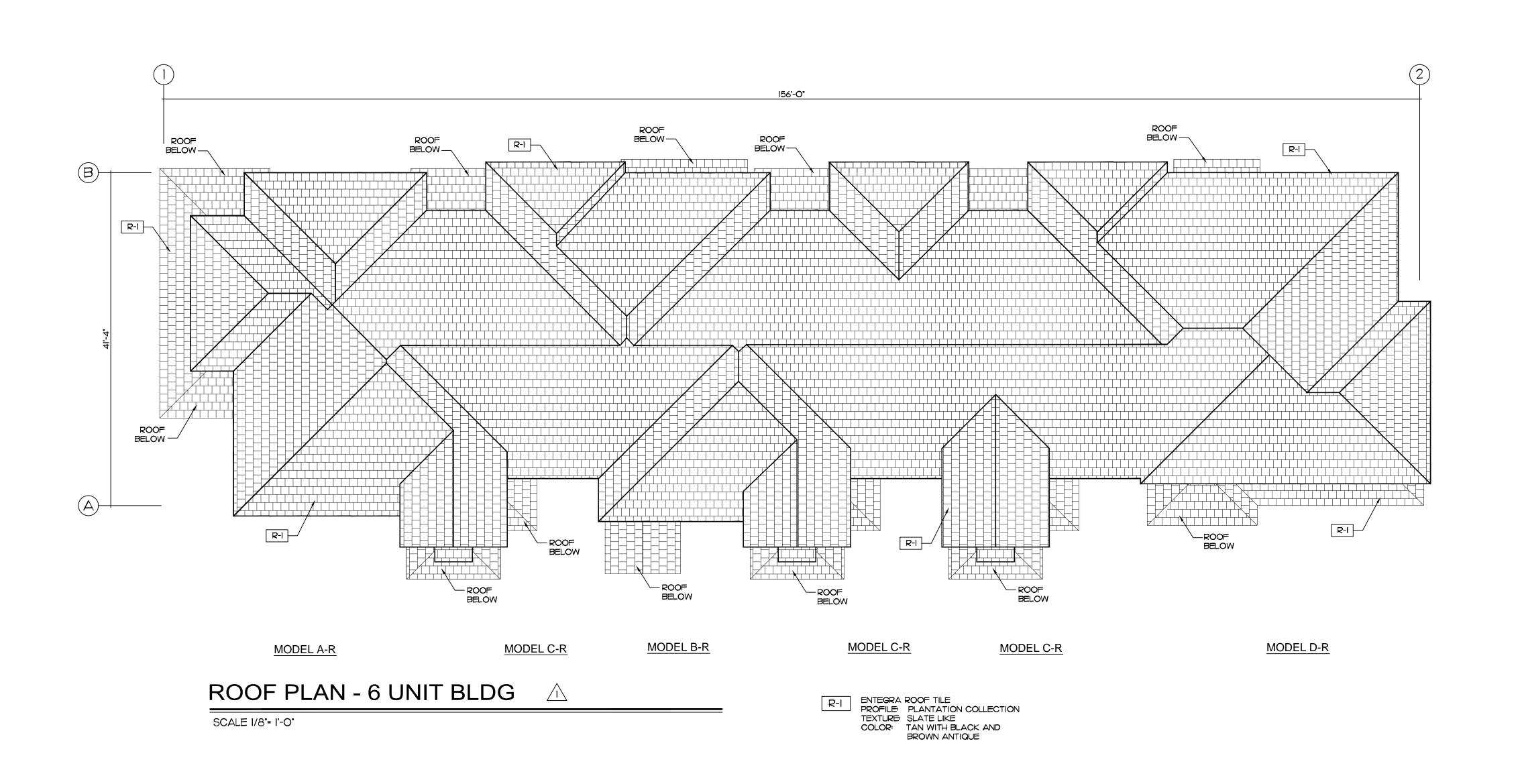
9

ARCHITECT

(SEAL)

SHEEL NO.

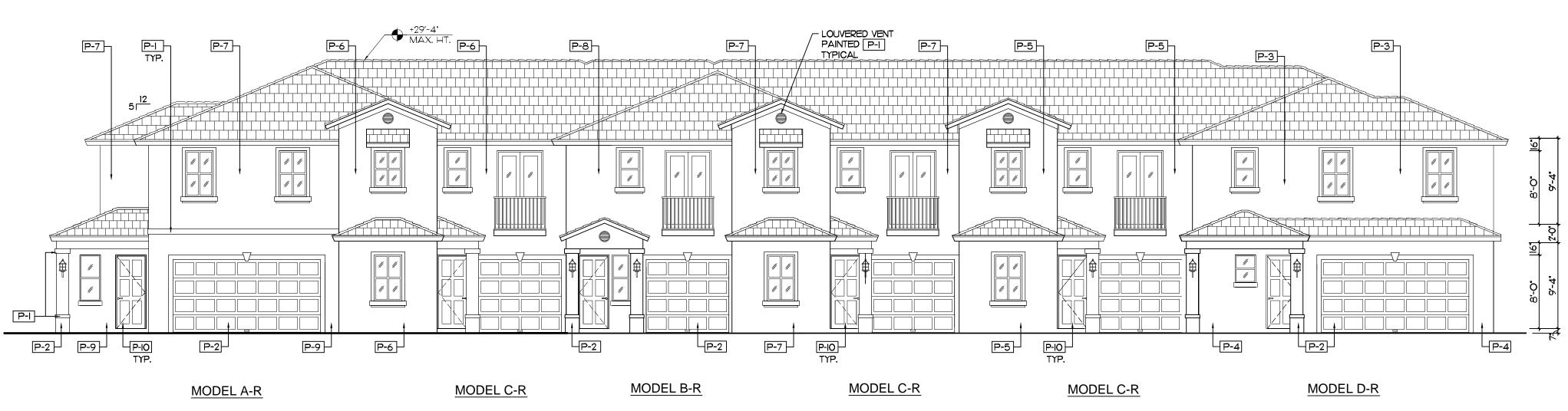
KENT D. HAMILTON



HAMILTON

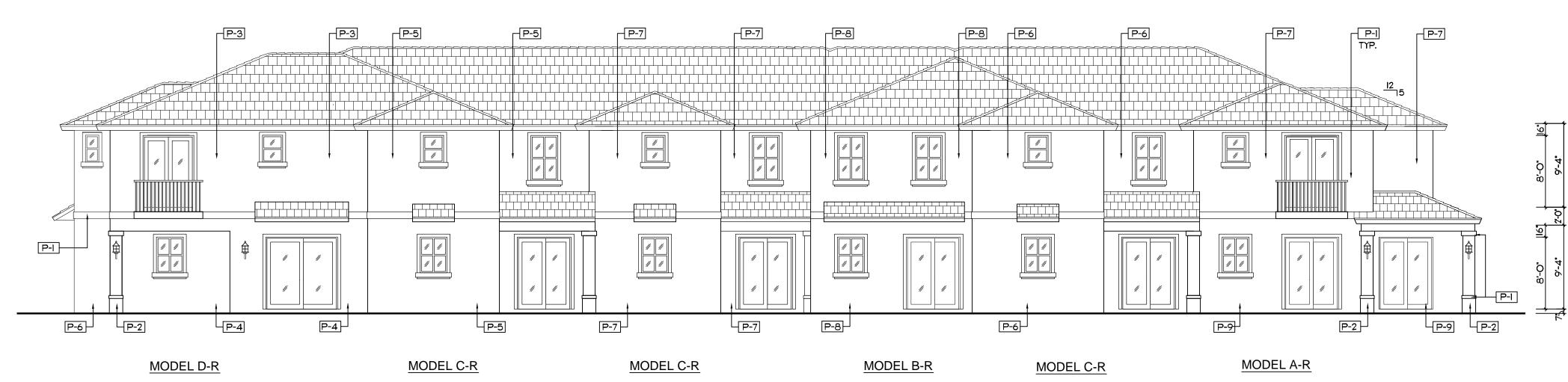
KENT D. HAMILTON

KENT



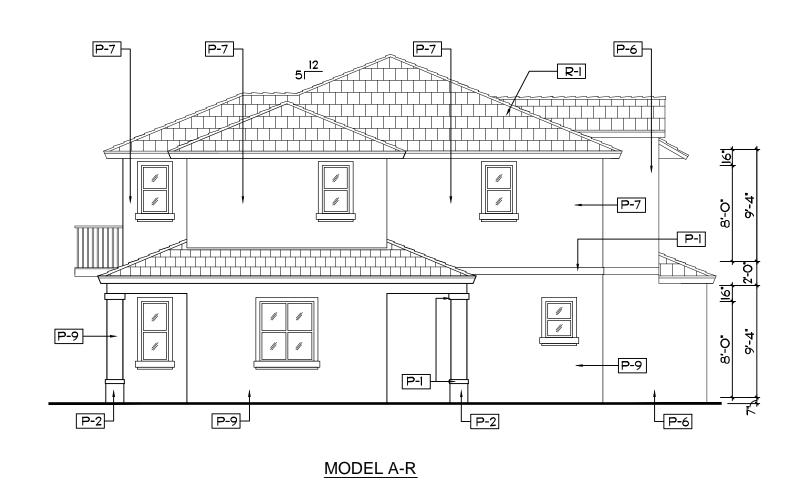
#### FRONT ELEVATION - 6 UNIT BLDG.

SCALE I/8"= I'-0"



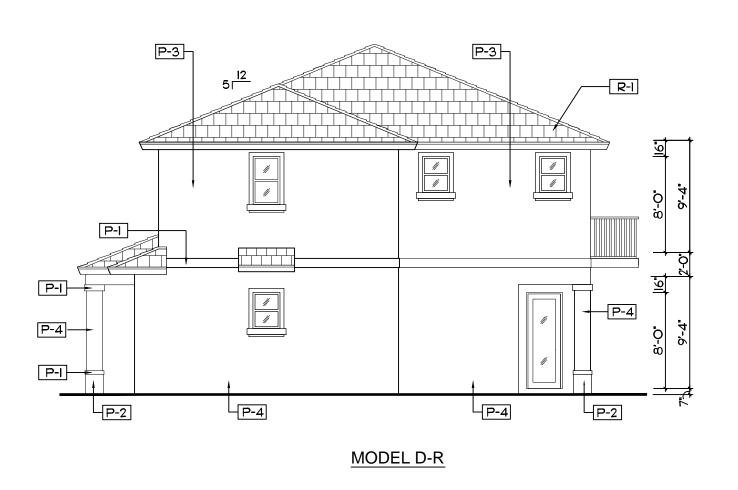
#### REAR ELEVATION - 6 UNIT BLDG.

SCALE I/8"= I'-0"



#### LEFT SIDE ELEVATION - 6 UNIT BLDG.

SCALE 1/8"= 1'-0"



#### RIGHT SIDE ELEVATION - 6 UNIT BLDG.

SCALE 1/8"= 1'-0"

| EXTERI                                  | OR FINISH SCHEDULE  |
|---|---|
| MARK                                    | DESCRIPTION   |
| P-I                                     | LIGHT TEXTURE STUCCO PAINTED<br>OC-118 SNOWFALL WHITE   |
| P-2                                     | LIGHT TEXTURE STUCCO PAINTED AF-170 FRENCH PRESS  |
| P-3                                     | LIGHT TEXTURE STUCCO PAINTED<br>2162-60 MYSTIC BEIGE  |
| P-4                                     | LIGHT TEXTURE STUCCO PAINTED<br>2162-50 ARIZONA TAN   |
| P-5                                     | LIGHT TEXTURE STUCCO PAINTED<br>2154-60 FILTERED SUNLIGHT   |
| P-6                                     | LIGHT TEXTURE STUCCO PAINTED<br>2154-50 STRAW   |
| P-7                                     | LIGHT TEXTURE STUCCO PAINTED<br>2153-60 RICH CREAM  |
| P-8                                     | LIGHT TEXTURE STUCCO PAINTED<br>2153-50 DESERT TAN  |
| P-9                                     | LIGHT TEXTURE STUCCO PAINTED<br>2153-40 CORK  |
| R-I                                     | ENTEGRA ROOF TILE<br>PROFILE: PLANTATION COLLECTION<br>TEXTURE: SLATE LIKE<br>CEDAR TAN W/ BLACK AND BROWN ANTIQUE. |
| FRENCH DOORS<br>SL. GL DOORS<br>WINDOWS | ALUMINUM FRAME W/ IMPACT GLASS  |

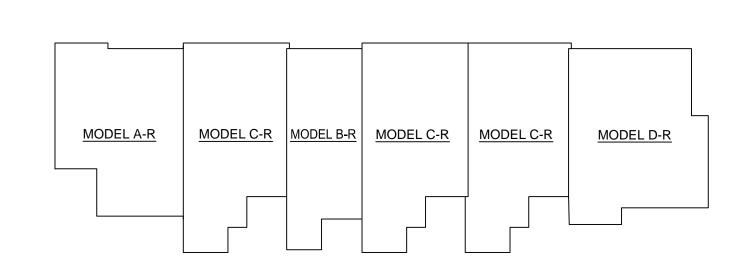
NOTE: ALL PAINT COLORS ARE BENJAMIN MOORE. NOTE: ALL STUCCO WALLS ARE LIGHT TEXTURE. ALL TRIM IS SMOOTH.

NOTE: ALL ALUMINUM WINDOW AND DOOR FRAMES

ARE TO BE WHITE.

NOTE: ALL WALL LIGHTS ARE TO HAVE BLACK FINISH.

NOTE: ALL BALCONY RAILINGS ARE TO BE ALUMINUM WITH WHITE FINISH.



## KEY PLAN - 6 UNIT BLDG.

SCALE: N.T.S.

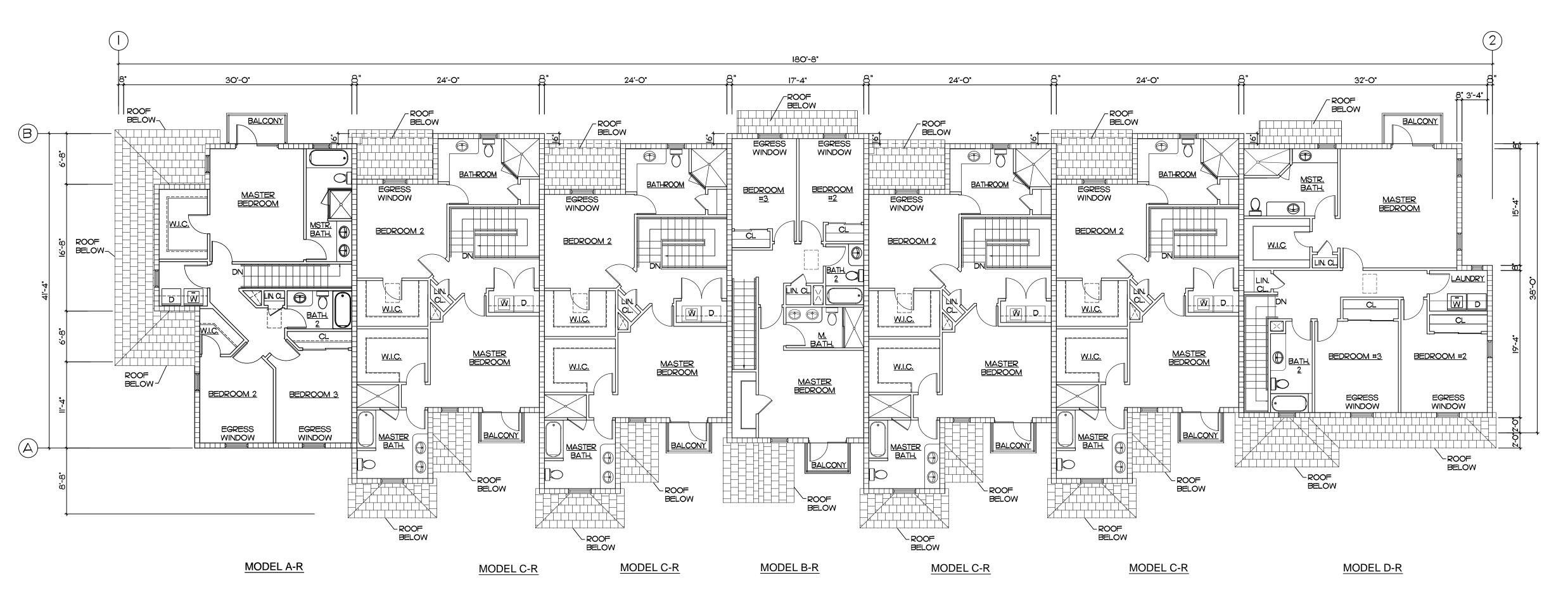
KENT KENT D. HAMILTON

THE PINES

(AR-CR-BR-CR-DR)

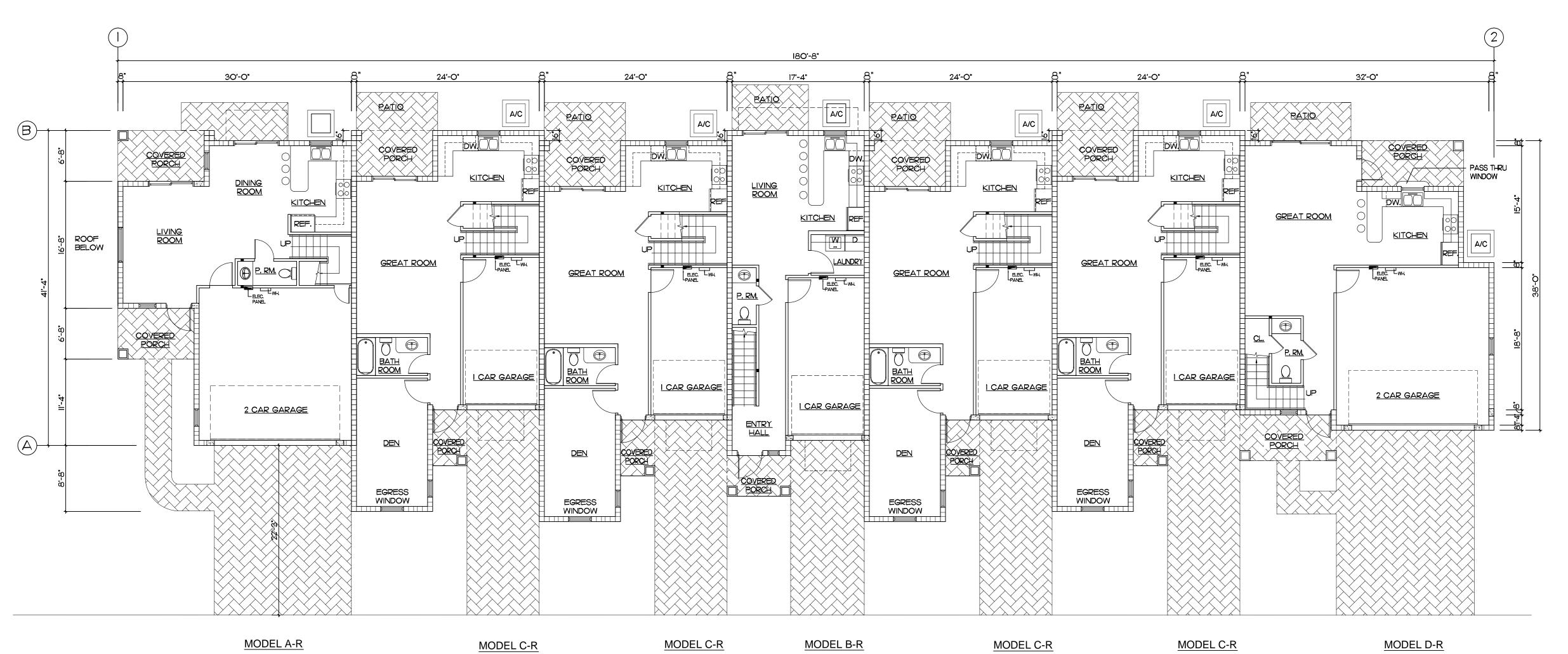
ARCHITECT

HAMILTON



#### SECOND FLOOR - 7 UNIT BLDG.

SCALE 1/8"= 1'-0"



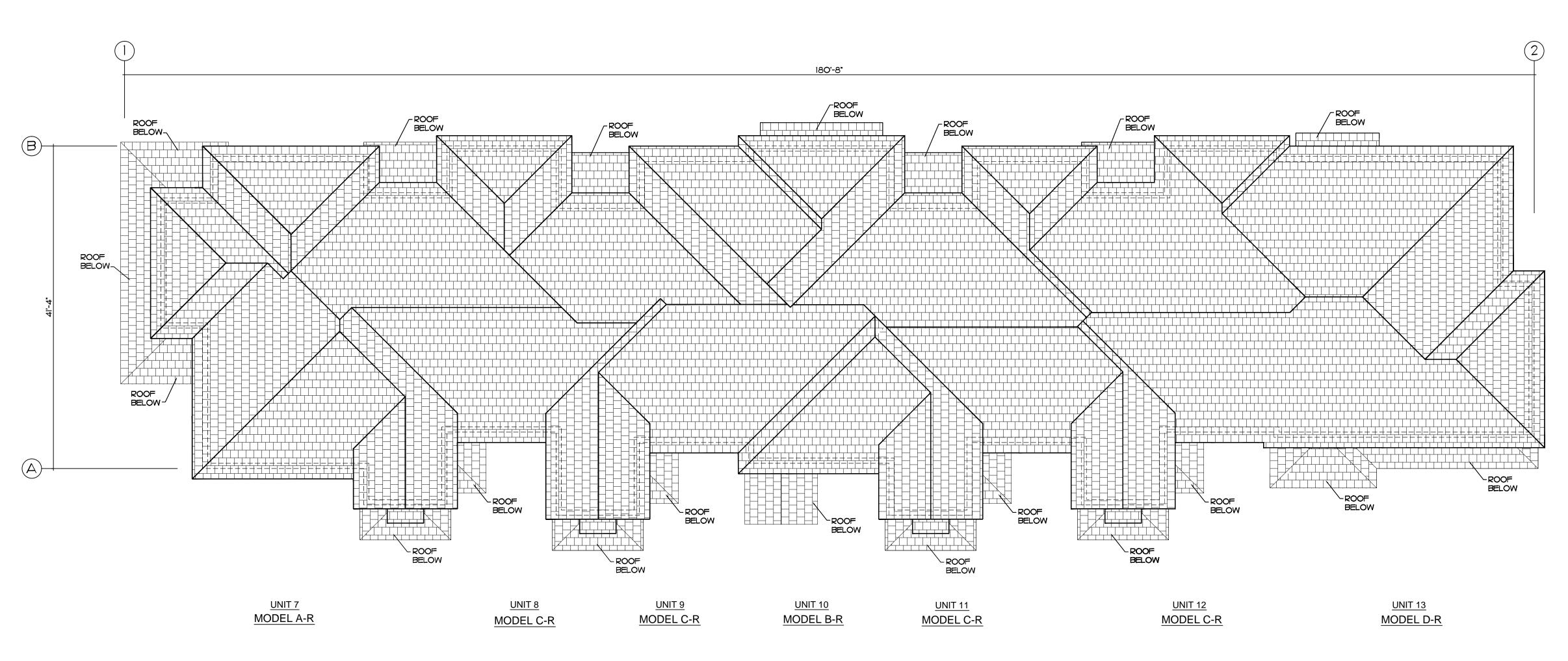
#### FIRST FLOOR - 7 UNIT BLDG.

SCALE 1/8"= 1'-0"

(SEAL)

ON
LU
WHENT D. HAMILTON

KENT D. HAMILTON, A.I.A., ARCHITECT



R-I ENTEGRA ROOF TILE
PROFILE: PLANTATION COLLECTION
TEXTURE: SLATE LIKE
COLOR: TAN WITH BLACK AND
BROWN ANTIQUE

SCALE 1/8"= 1'-0"

ROOF PLAN - 7 UNIT BLDG. 🛆

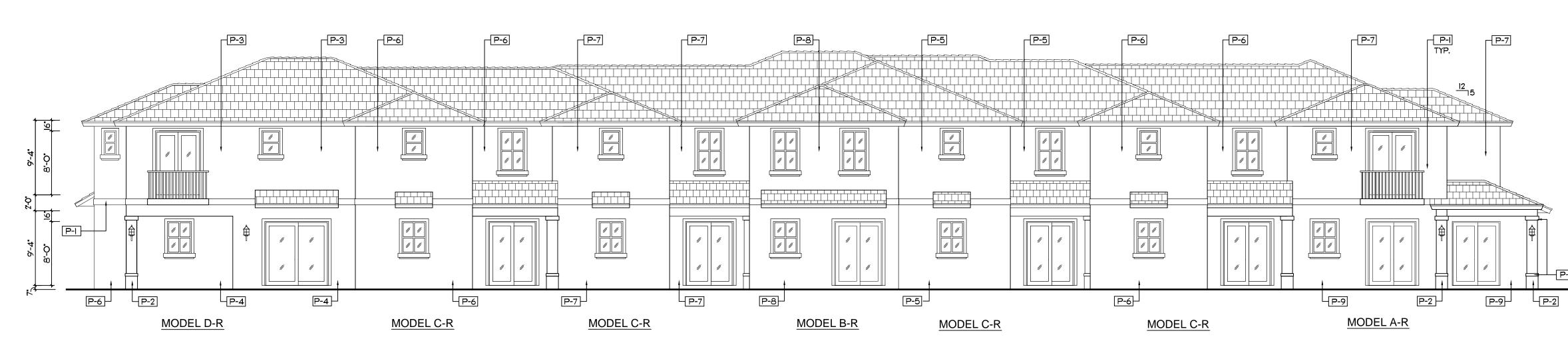
ARCHITECT FL. REG.NO. AROOO8622 A - 32958 - (561) 276-5200 A.I.A HAMILTON, KENT

(SEAL)



#### FRONT ELEVATION - 7 UNIT BLDG.

SCALE 1/8"= 1'-0"

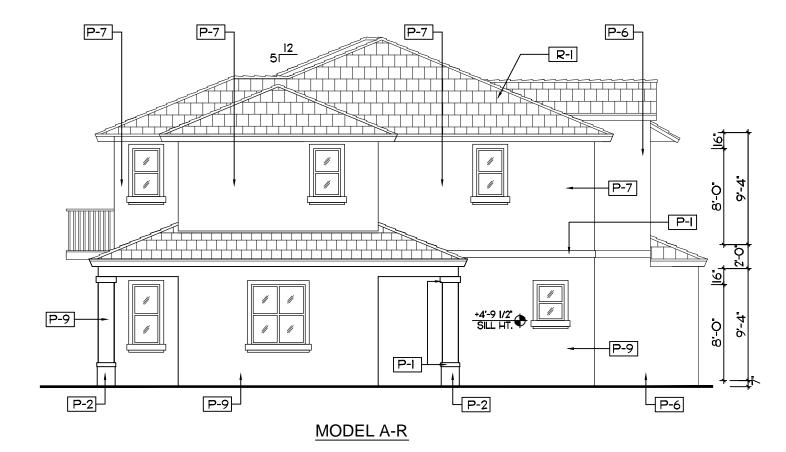


| EXTERIOR FINISH SCHEDULE                |   |  |
|---|---|--|
| MARK                                    | DESCRIPTION   |  |
| P-I                                     | LIGHT TEXTURE STUCCO PAINTED<br>OC-118 SNOWFALL WHITE   |  |
| P-2                                     | LIGHT TEXTURE STUCCO PAINTED AF-170 FRENCH PRESS  |  |
| P-3                                     | LIGHT TEXTURE STUCCO PAINTED<br>2162-60 MYSTIC BEIGE  |  |
| P-4                                     | LIGHT TEXTURE STUCCO PAINTED<br>2162-50 ARIZONA TAN   |  |
| P-5                                     | LIGHT TEXTURE STUCCO PAINTED<br>2154-60 FILTERED SUNLIGHT   |  |
| P-6                                     | LIGHT TEXTURE STUCCO PAINTED<br>2154-50 STRAW   |  |
| P-7                                     | LIGHT TEXTURE STUCCO PAINTED<br>2153-60 RICH CREAM  |  |
| P-8                                     | LIGHT TEXTURE STUCCO PAINTED<br>2153-50 DESERT TAN  |  |
| P-9                                     | LIGHT TEXTURE STUCCO PAINTED<br>2153-40 CORK  |  |
| R-I                                     | ENTEGRA ROOF TILE<br>PROFILE: PLANTATION COLLECTION<br>TEXTURE: SLATE LIKE<br>CEDAR TAN W/ BLACK AND BROWN ANTIQUE. |  |
| FRENCH DOORS<br>SL. GL DOORS<br>WINDOWS | ALUMINUM FRAME W/ IMPACT GLASS  |  |

NOTE: ALL PAINT COLORS ARE BENJAMIN MOORE.
NOTE: ALL STUCCO WALLS ARE LIGHT TEXTURE.
ALL TRIM IS SMOOTH.
NOTE: ALL ALUMINUM WINDOW AND DOOR FRAMES
ARE TO BE WHITE.
NOTE: ALL WALL LIGHTS ARE TO HAVE BLACK FINISH.
NOTE: ALL BALCONY RAILINGS ARE TO BE ALUMINUM WITH WHITE FINISH.

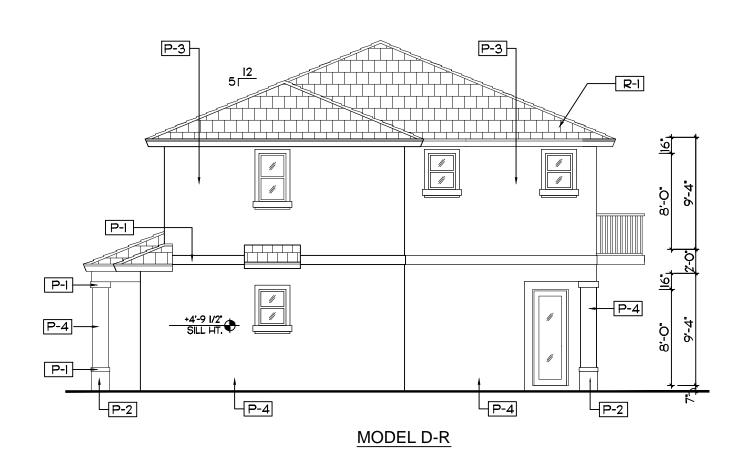
## REAR ELEVATION - 7 UNIT BLDG.

SCALE 1/8"= 1'-0"



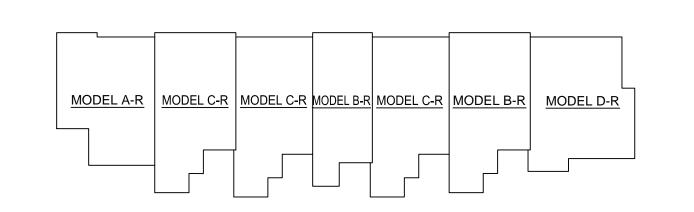
LEFT SIDE ELEVATION - 7 UNIT BLDG.

SCALE 1/8"= 1'-0"



RIGHT SIDE ELEVATION - 7 UNIT BLDG.

SCALE 1/8"= 1'-0"



KEY PLAN - 7 UNIT BLDG.

SCALE: N.T.S.

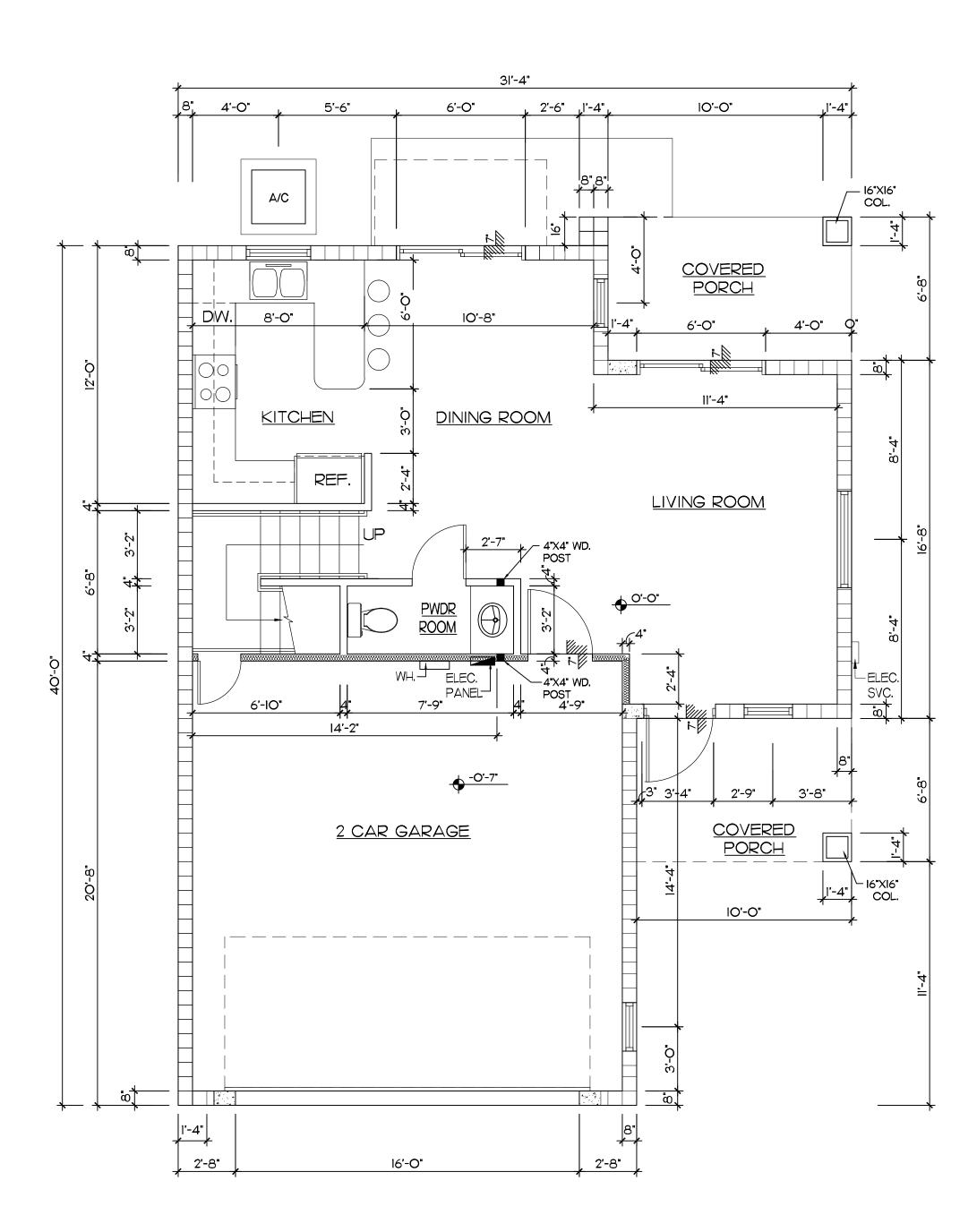
(SEAL)

WENT D. HAMILTON

ARCHITECT

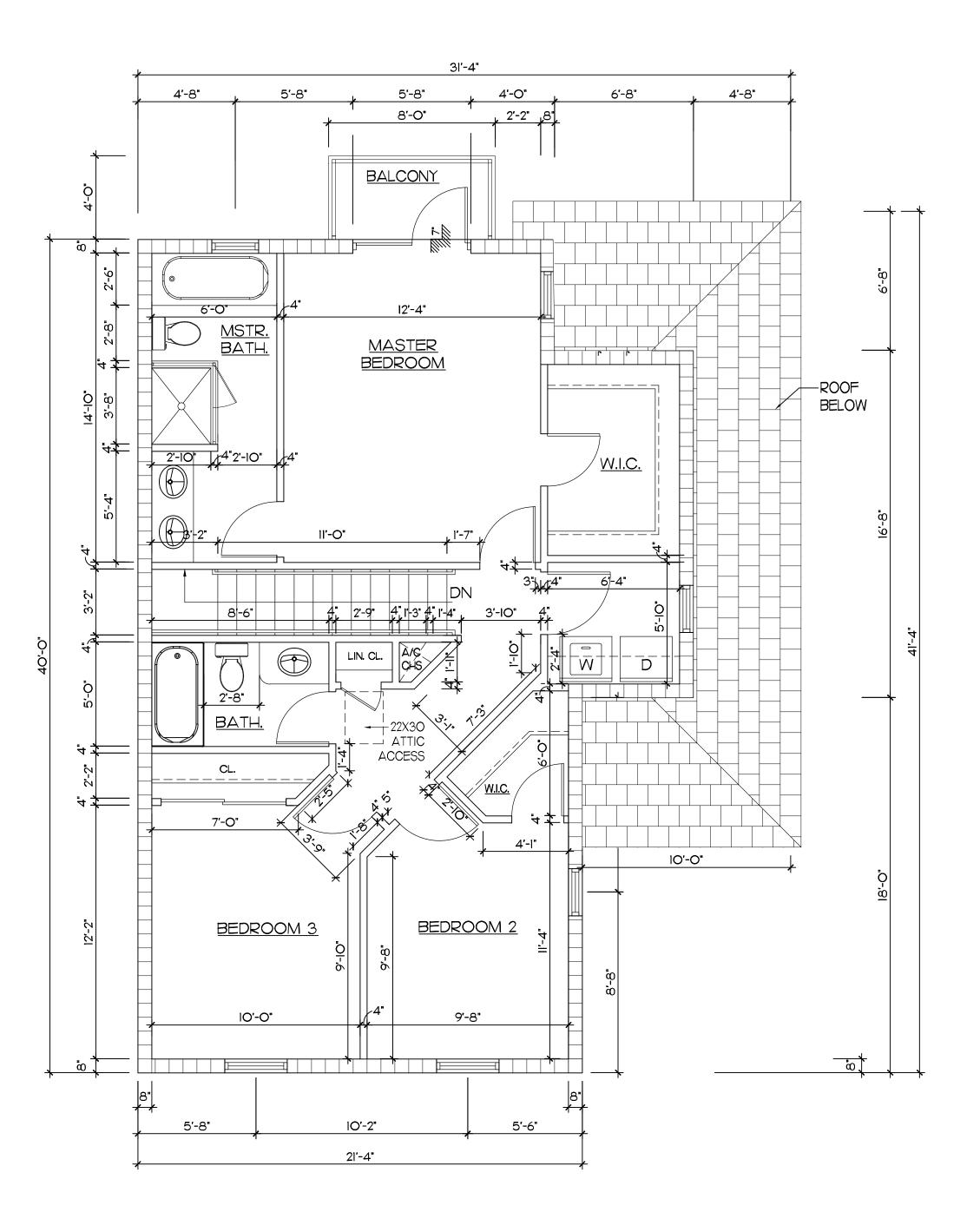
HAMILTON

KENT



#### FIRST FLOOR MODEL A

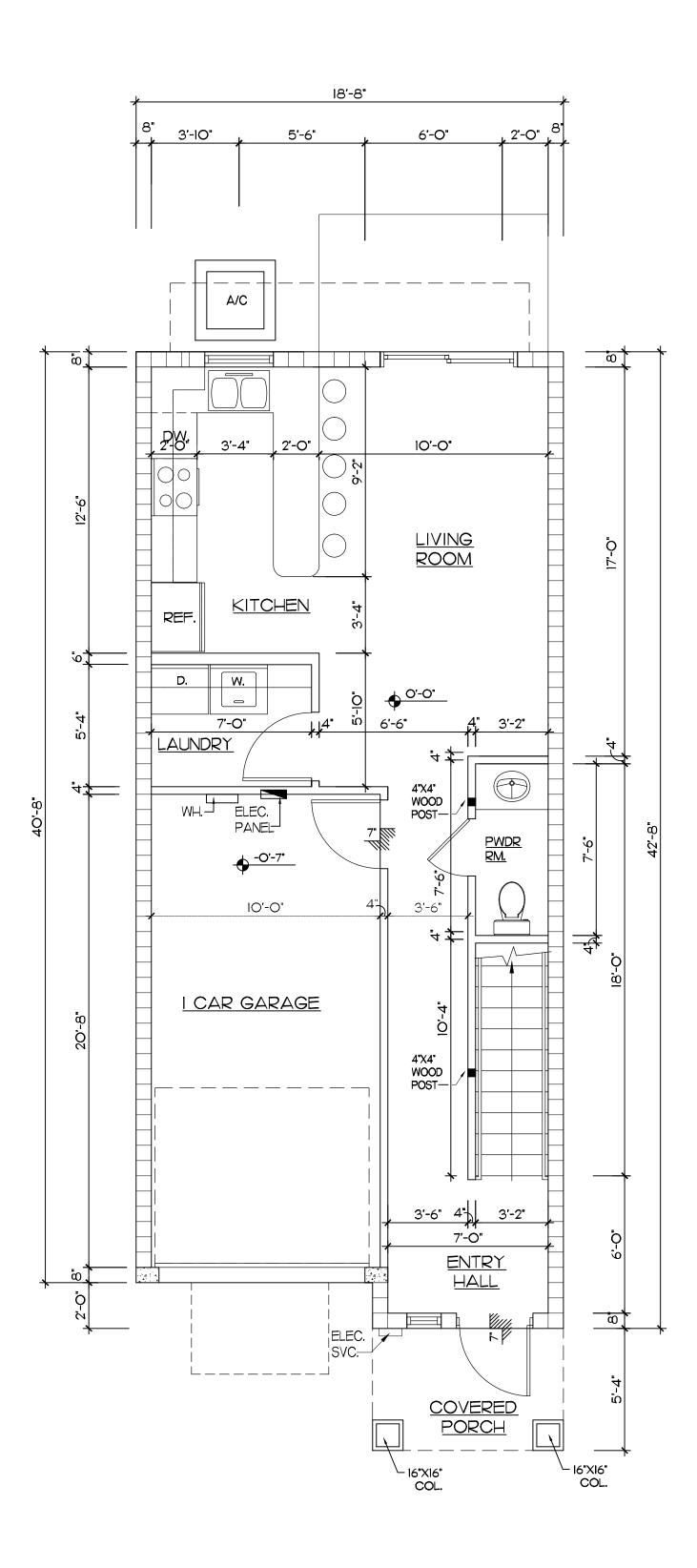
SCALE 1/4"= 1'-0"



#### SECOND FLOOR MODEL A

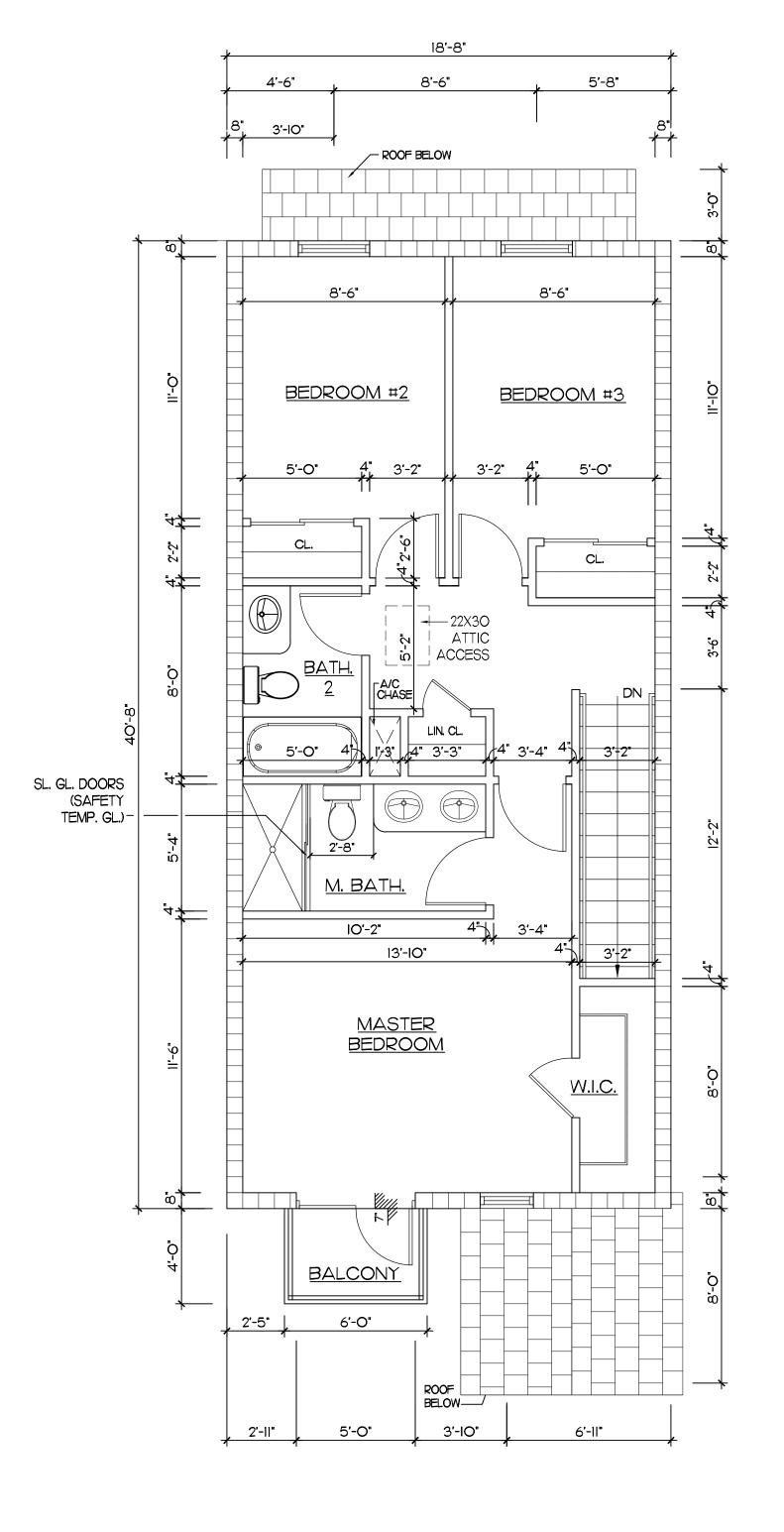
SCALE 1/4"= 1'-0"

| MODEL A / AR         |          |
|----------------------|----------|
| IST FLOOR            | 564 SF   |
| 2ND FLOOR            | 880 SF   |
| TOTAL                | 1,444 SF |
| GARAGE               | 432 SF   |
| PORCHES ξ<br>BALCONY | 176 SF   |



### FIRST FLOOR MODEL B

SCALE 1/4"= 1'-0"



#### SECOND FLOOR MODEL B

SCALE 1/4"= 1'-0"

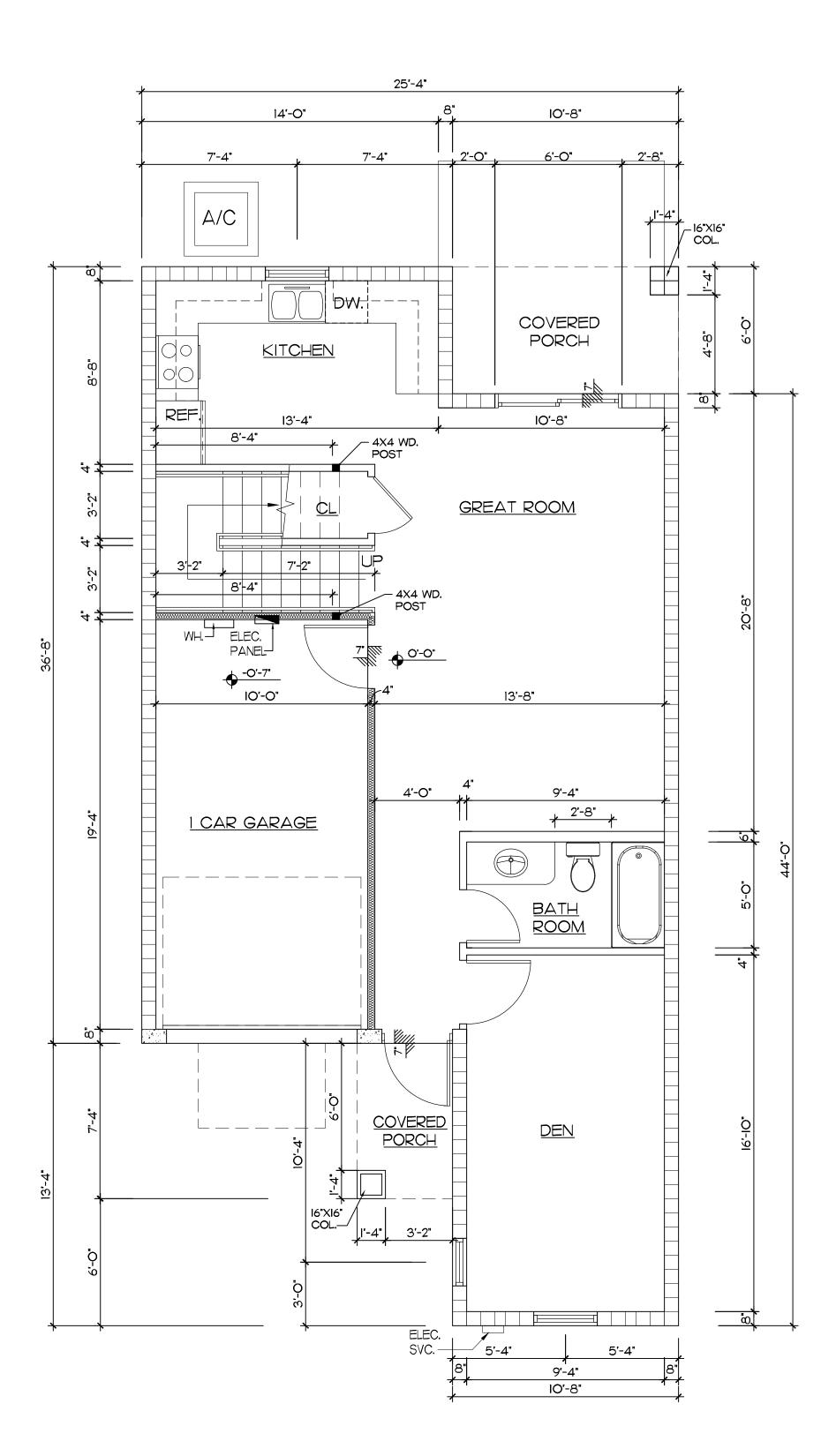
| MODEL B / B-R        | 2        |   |
|----------------------|----------|---|
| IST FLOOR            | 528 SF   |   |
| 2ND FLOOR            | 732 SF   |   |
| TOTAL                | 1,260 SF |   |
| GARAGE               | 221 SF   | • |
| PORCHES ξ<br>BALCONY | 70 SF    |   |
|                      |          |   |

KENT D. HAMILTON,

(SEAL)

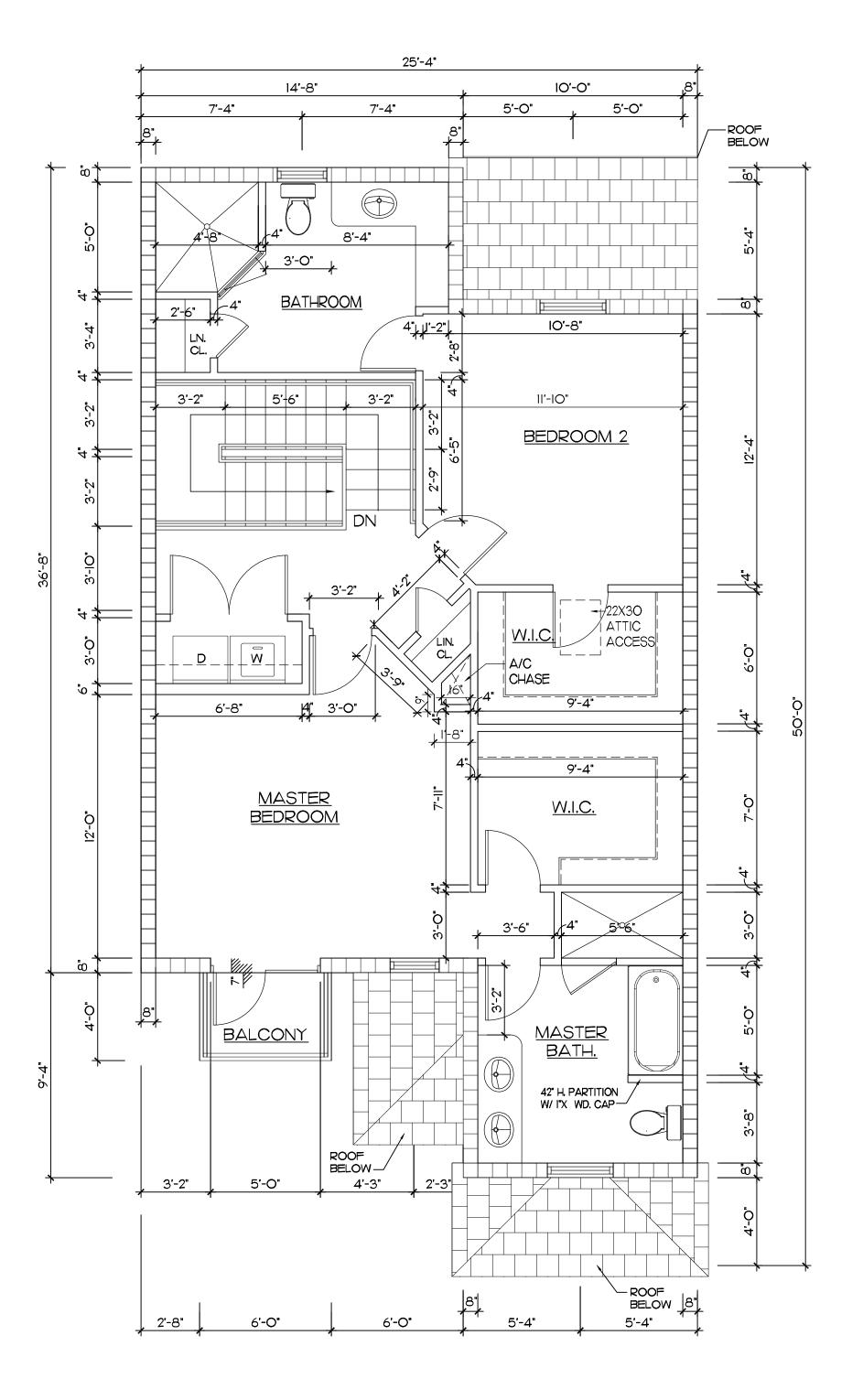
NO SHEEL NO.

KENT D. HAMILTON



#### FIRST FLOOR MODEL C

SCALE 1/4"= 1'-0"



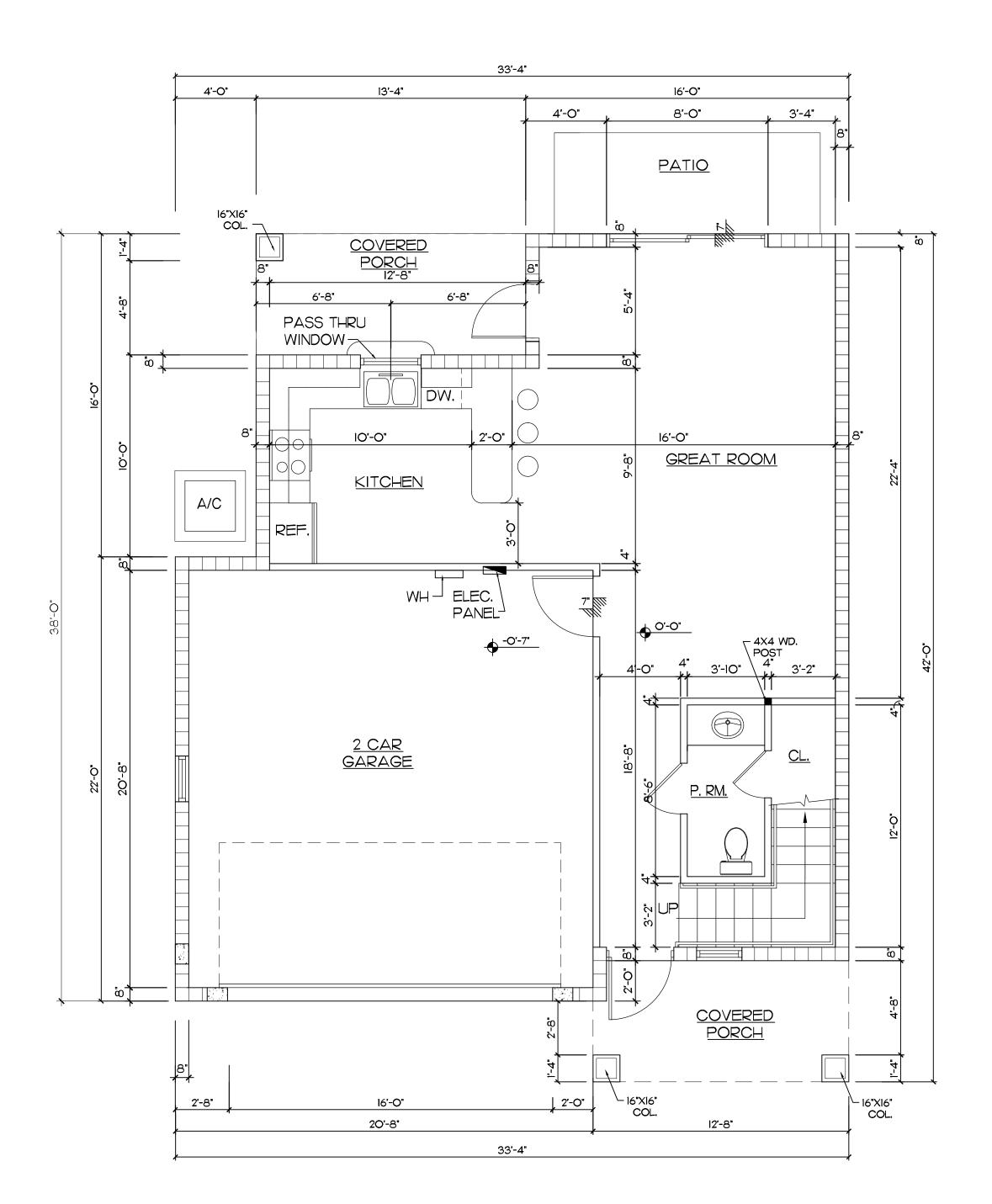
#### SECOND FLOOR MODEL C

SCALE 1/4"= 1'-0"

| MODEL C / CR         | 2        |  |
|----------------------|----------|--|
| IST FLOOR            | 773 SF   |  |
| 2ND FLOOR            | 872 SF   |  |
| TOTAL                | 1,645 SF |  |
| GARAGE               | 206 SF   |  |
| PORCHES ξ<br>BALCONY | 91 SF    |  |
|                      |          |  |

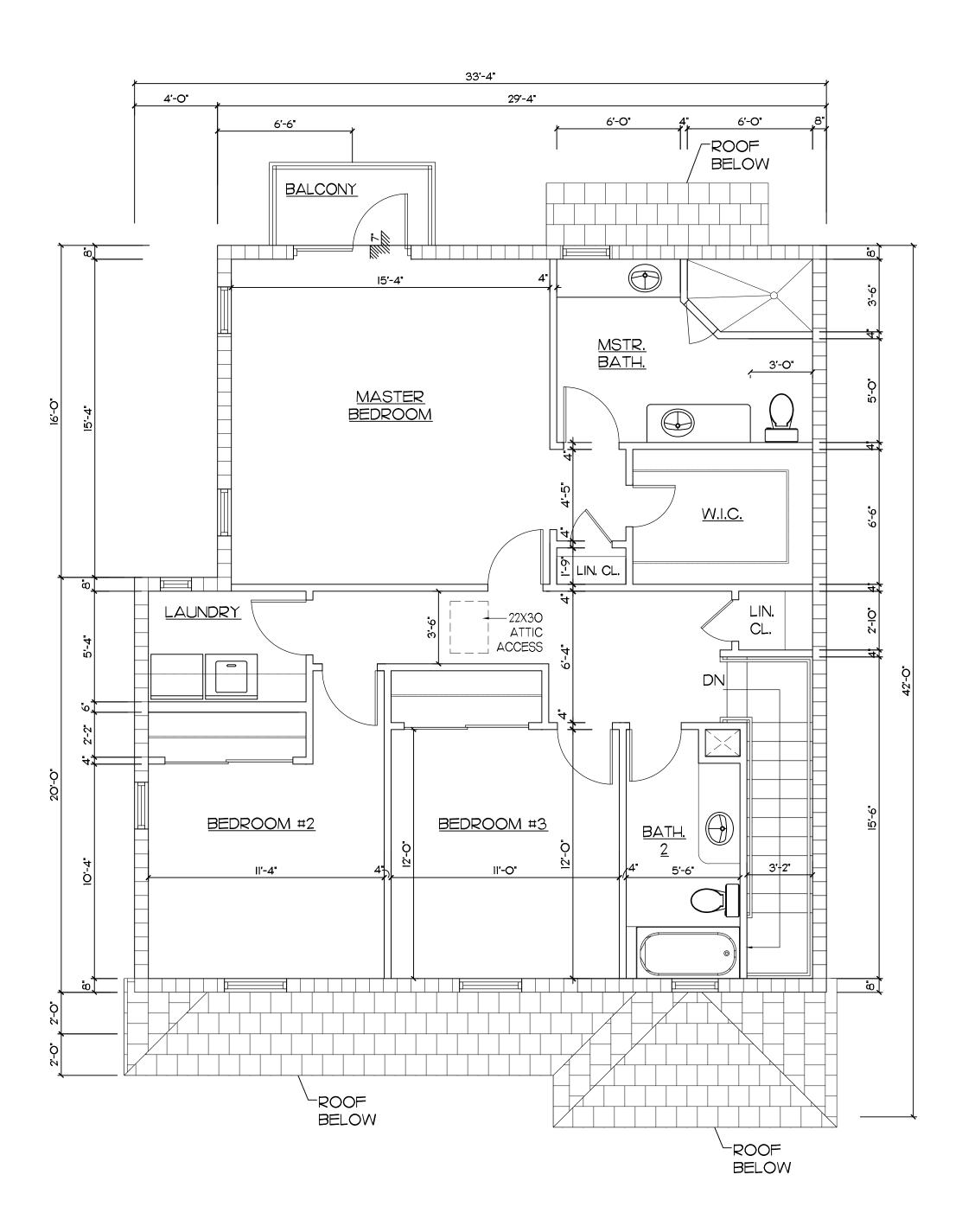
KENT D. HAMILTON,

(SEAL)



#### FIRST FLOOR MODEL D

SCALE 1/4"= 1'-0"

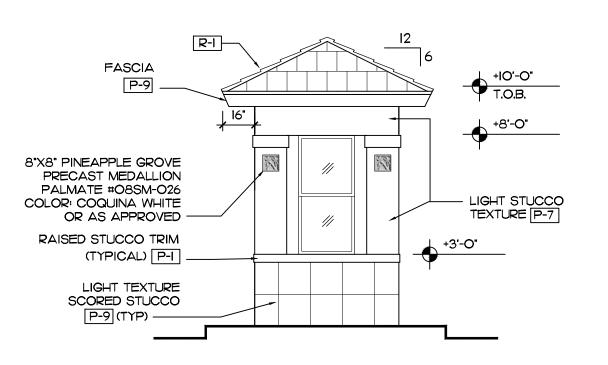


## SECOND FLOOR MODEL D

SCALE 1/4"= 1'-0"

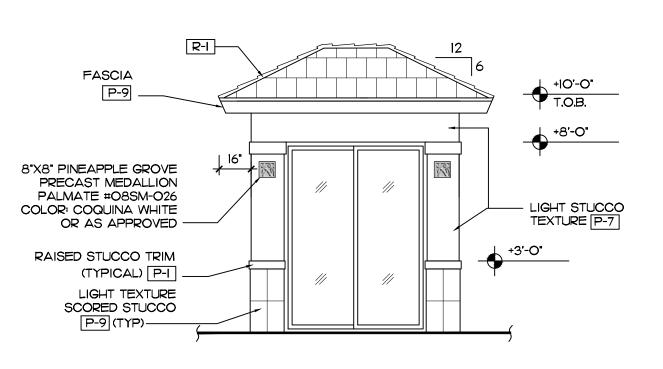
| MODEL D / D-R |  |
|---------------|--|
| 641 SF        |  |
| 1,124 SF      |  |
| 1,765 SF      |  |
| 445 SF        |  |
| 156 SF        |  |
|               |  |

ARCHITECT
FL. REG.NO. AROOO8622
A - 32958 - (561) 276-5200 HAMILTON, KENT



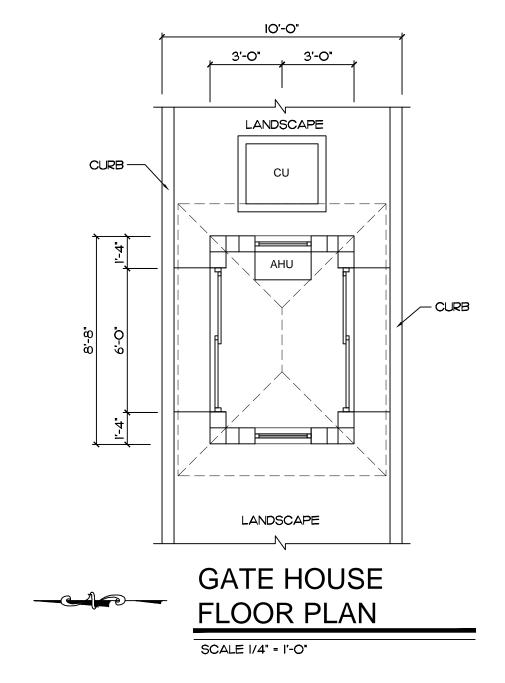
SCALE 1/4" = 1'-0"

## **EAST & WEST ELEVATION**



SCALE 1/4" = 1'-0"

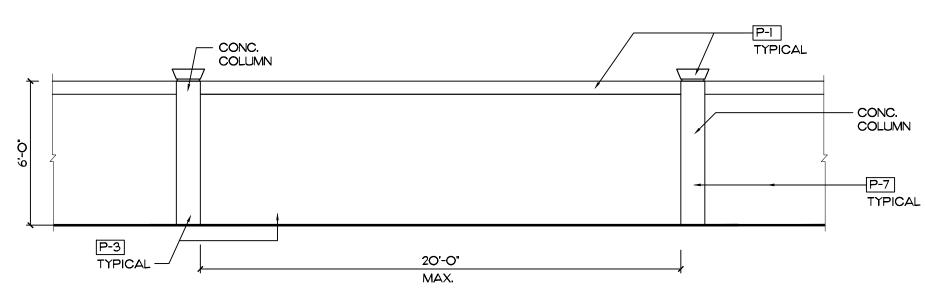
## NORTH & SOUTH ELEVATION



| EXTERIOR PAINT/FINISH<br>SCHEDULE |   |  |
|-----------------------------------|---|--|
| MARK                              | DESCRIPTION   |  |
| P-I                               | LIGHT TEXTURE STUCCO PAINTED<br>OC-II8 SNOWFALL WHITE   |  |
| P-7                               | LIGHT TEXTURE STUCCO PAINTED<br>2153-60 RICH CREAM  |  |
| P-8                               | LIGHT TEXTURE STUCCO PAINTED<br>2153-50 DESERT TAN  |  |
| P-9                               | LIGHT TEXTURE STUCCO PAINTED<br>2153-40 CORK  |  |
| R-I                               | ENTEGRA ROOF TILE PROFILE: PLANTATION COLLECTION TEXTURE: SLATE LIKE CEDAR TAN W/ BLACK AND BROWN ANTIQUE |  |

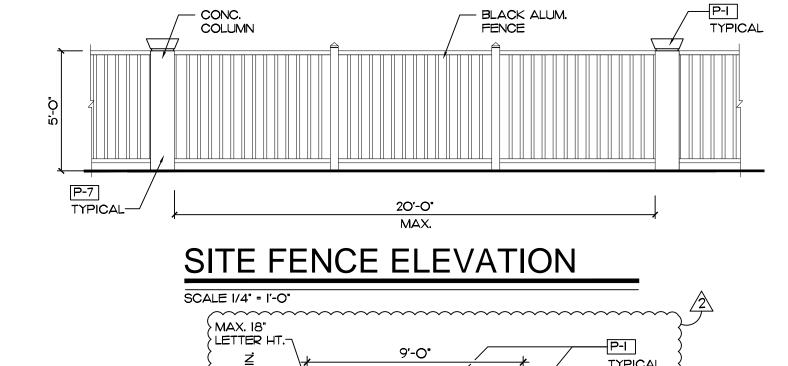
NOTE: ALL PAINT COLORS ARE BENJAMIN MOORE. NOTE: ALL STUCCO WALLS ARE LIGHT TEXTURE. ALL TRIM IS SMOOTH.

NOTE, ALL ALUMINUM WINDOWS AND DOORS FRAMES ARE TO BE WHITE. NOTE: ALL WALL LIGHTS ARE TO HAVE BLACK FINISH. NOTE: ALL BALCONY RAILINGS ARE TO BE ALUMINUM WITH WHITE FINISH.



#### SITE WALL ELEVATION SCALE I/4" = I'-O"

SCALE 1/4" = 1'-0"



# - 3"X3" ALUM. POST — — BLACK ALUM. FENCE - 3"X3" ALUM, POST UNIT FENCE ELEVATION

SCALE 1/4" = 1'-O"

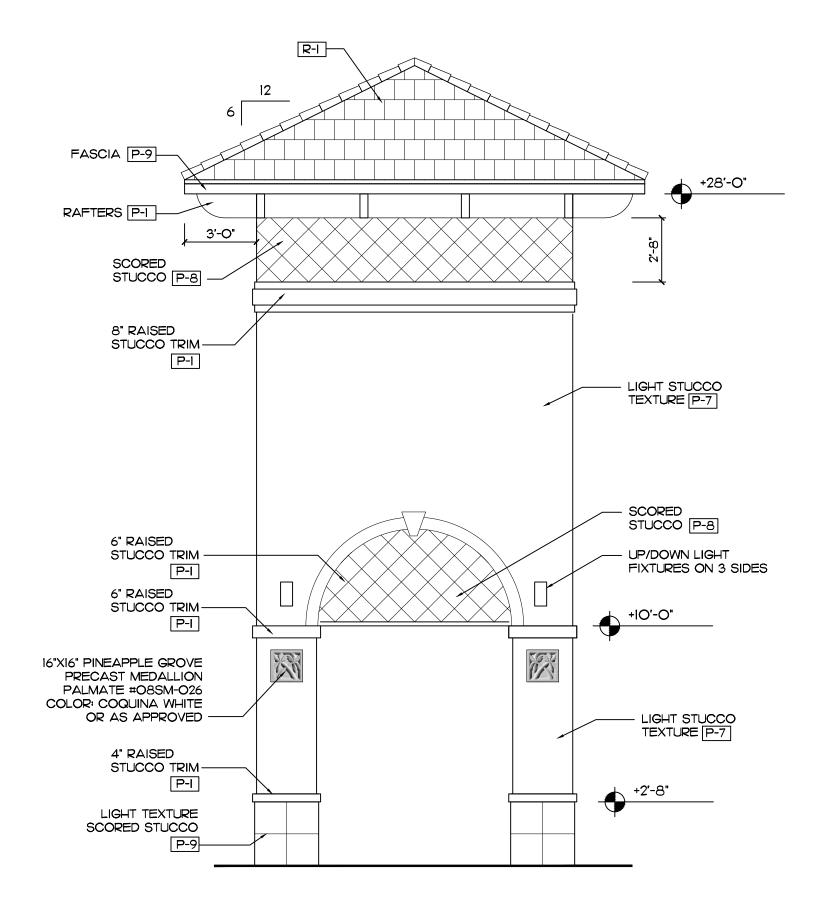
NOTE: 1) SIGN LETTERS/SYMBOLS TO EXTRUDE

1-1/2" FROM WALL.

2) SIGN LETTERS/SYMBOLS TO BE BLACK.

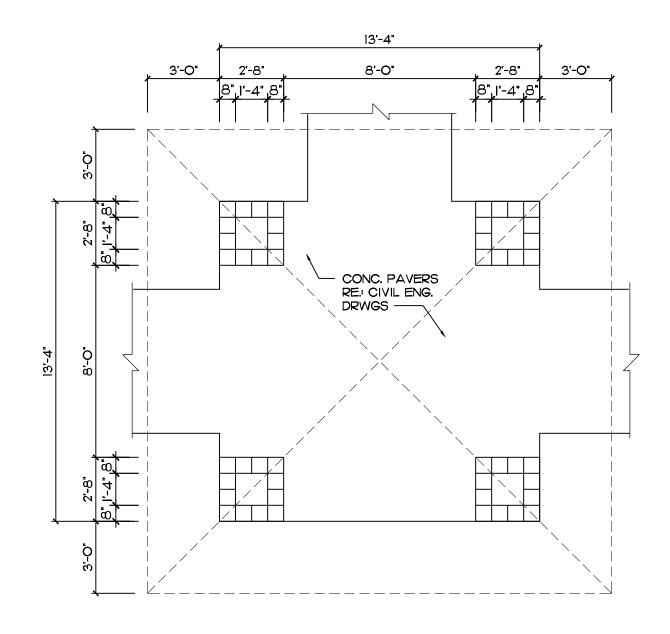
MONUMENT SIGN

- 6" HIGH ADDRESS NUMBERS



## TYPICAL TOWER ELEVATION

SCALE 1/4" = 1'-0"



## TOWER FLOOR PLAN

SCALE 1/4" = 1'-0"

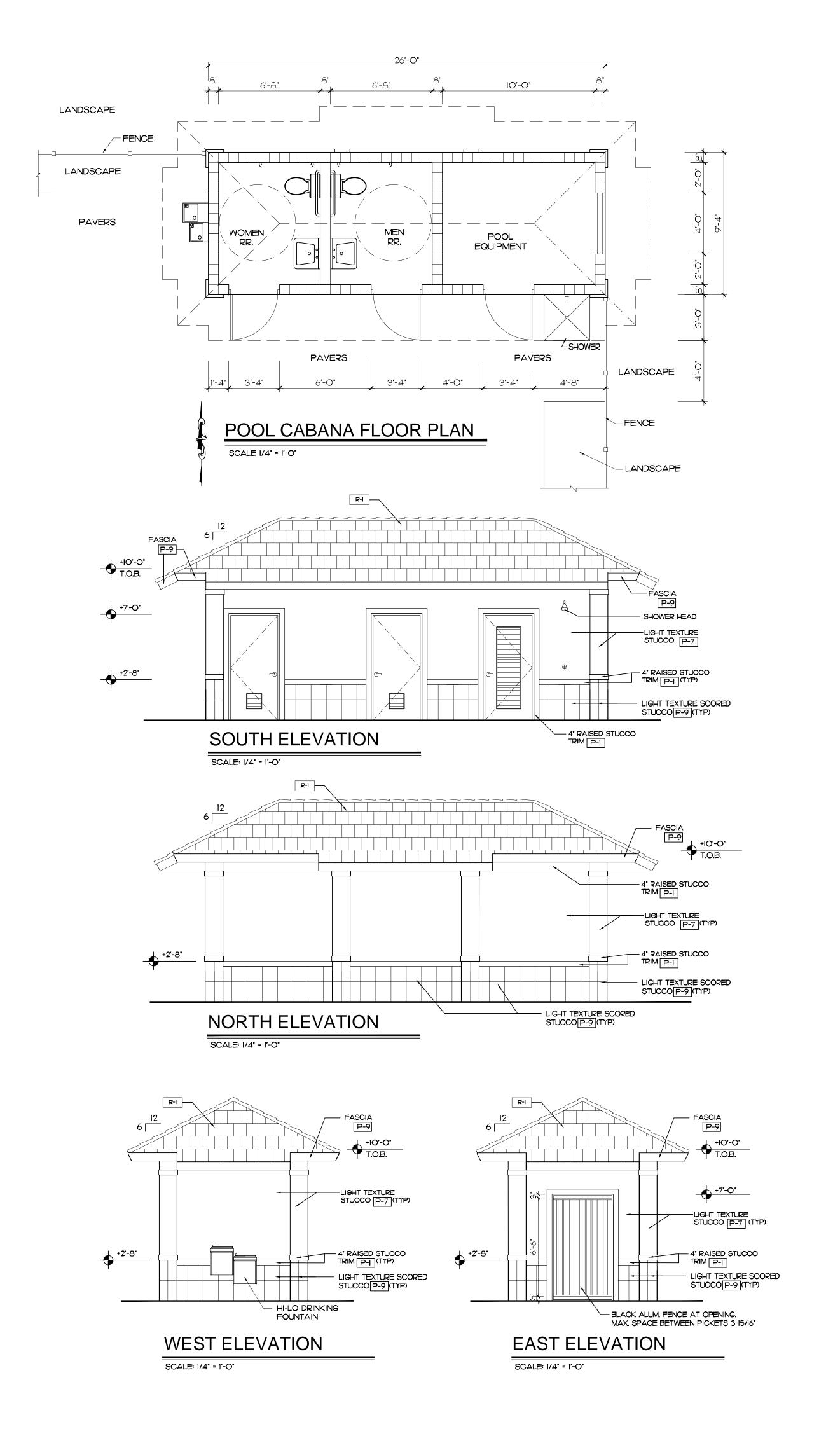
(SEAL)

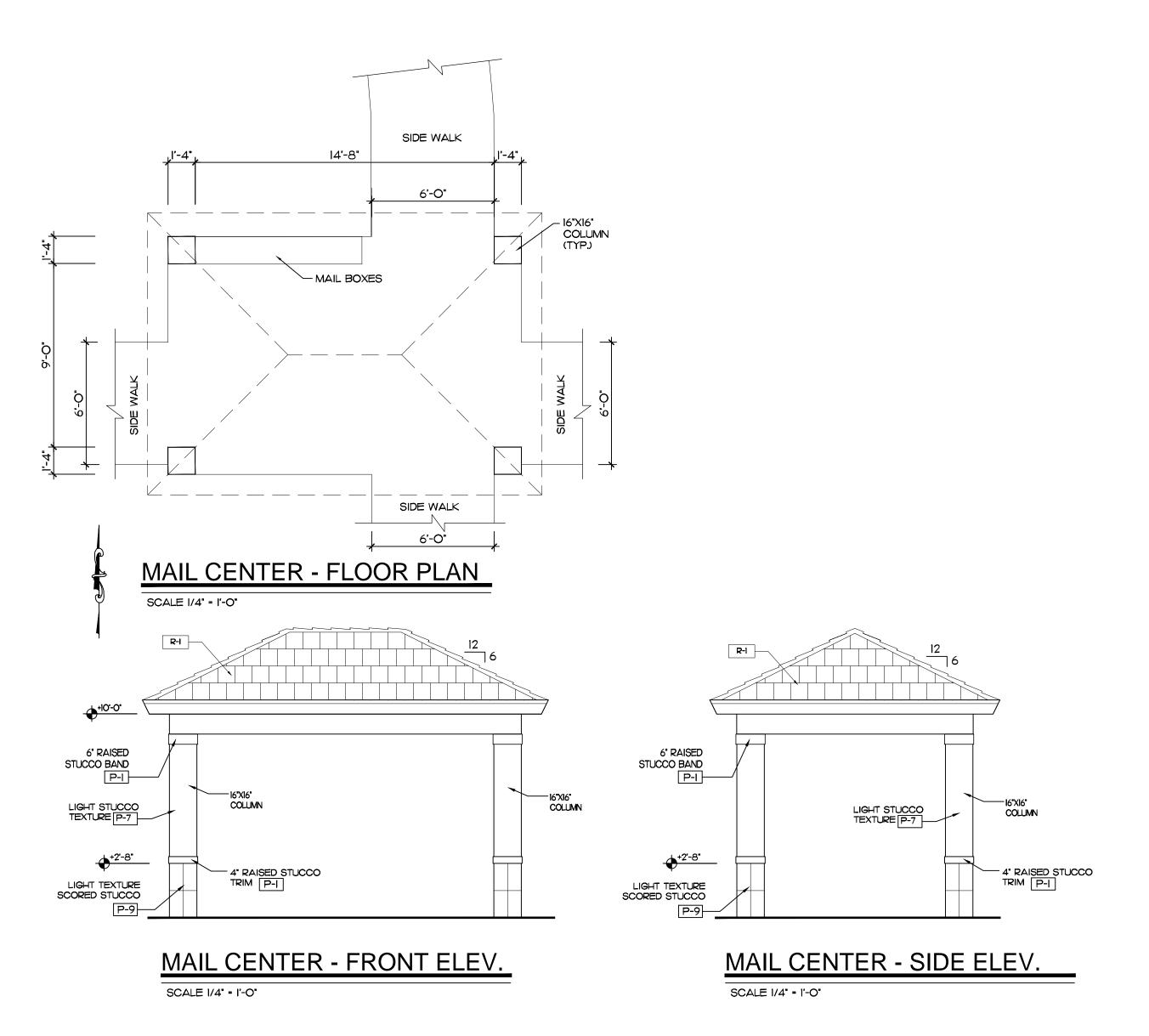
KENT KENT D. HAMILTON

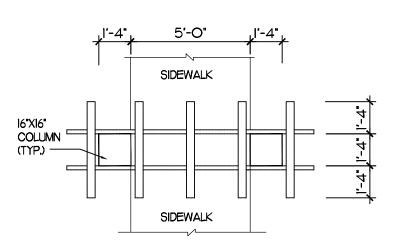
ARCHITECT
FL. REG.NO. AROOO8622

A.I.A

HAMILTON,

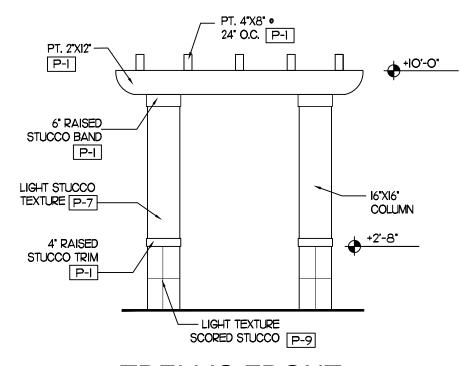




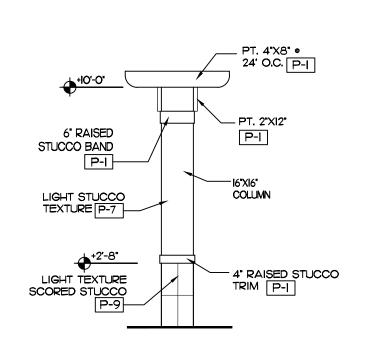


## TRELLIS 1 - (TYP.)

SCALE 1/4" = 1'-0"



TRELLIS FRONT **ELEVATION** SCALE 1/4" = 1'-0"



TRELLIS SIDE **ELEVATION** 

SCALE 1/4" = 1'-0"

| EXTERIOR PAINT/FINISH SCHEDULE |  |
|--------------------------------|--|
| MARK                           | DESCRIPTION  |
| P-I                            | LIGHT TEXTURE STUCCO PAINTED<br>OC-II8 SNOWFALL WHITE  |
| P-7                            | LIGHT TEXTURE STUCCO PAINTED<br>2153-60 RICH CREAM   |
| P-8                            | LIGHT TEXTURE STUCCO PAINTED<br>2153-50 DESERT TAN   |
| P-9                            | LIGHT TEXTURE STUCCO PAINTED<br>2153-40 CORK   |
| R-I                            | ENTEGRA ROOF TILE<br>PROFILE: PLANTATION COLLECTION<br>TEXTURE: SLATE LIKE<br>CEDAR TAN W/ BLACK AND BROWN ANTIQUE |

NOTE: ALL PAINT COLORS ARE BENJAMIN MOORE.
NOTE: ALL STUCCO WALLS ARE LIGHT TEXTURE.
ALL TRIM IS SMOOTH.
NOTE, ALL ALUMINUM WINDOWS AND DOORS FRAMES ARE TO BE WHITE.
NOTE: ALL WALL LIGHTS ARE TO HAVE BLACK FINISH.
NOTE: ALL BALCONY RAILINGS ARE TO BE ALUMINUM WITH WHITE FINISH.

(SEAL)

KENT D. HAMILTON

CABANA - MAIL CENTER - TRELLIS

THE PINES

ARCHITECT
FL. REG.NO. AROOO8622
A - 32958 - (561) 276-5200

A.I.A

NOL

HAMIL

KENT